# NOIDA INSTITUTE OF ENGINEERING AND TECHNOLOGY, GREATER NOIDA (An Autonomous Institute)



# Affiliated to DR. A.P.J. ABDUL KALAM TECHNICAL UNIVERSITY, LUCKNOW



# **Evaluation Scheme & Syllabus**

For

# B. Tech in Computer Science and Engineering (Data Science)(DS)First Year

(Effective from the Session: 2020-21)

# NOIDA INSTITUTE OF ENGINEERING & TECHNOLOGY, GREATER NOIDA (An Autonomous Institute)

# B. TECH. - CSE(DS)

# $\underline{\textbf{Evaluation Scheme}}$

# **SEMESTER I**

						~										
Sl.	Subject	Subject	P	Periods		Periods		Periods		Ev	<b>Evaluation Schemes</b>		End Semest er		Total Credi	Credi
No.	Codes	Subject	L	T	P	C T	T A	TOTA L	PS	TE	P E	10	t			
	3 WEEKS COMPULSORY INDUCTION PROGRAM															
	Mathematical 10															
1	AAS0104	Foundations-I	3	1	0	30	20	50		0		150	4			
	A F C O 1 O 1	Basic Electrical and								10						
2	AEC0101	Electronics Engineering.	3	1	0	30	20	50		0		150	4			
	ACSE0101	Problem Solving using								10						
3	ACSEUIUI	Python	3	0	0	30	20	50		0		150	3			
	AASL0101	Professional								10						
4	AASLUIUI	Communication	2	0	0	30	20	50		0		150	2			
		Basic Electrical and														
	AEC0151	Electronics Engineering														
5		Lab	0	0	2				25		25	50	1			
	ACSE0151	Problem Solving using														
6	ACSECTST	Python Lab	0	0	2				25		25	50	1			
	AASL0151	Professional														
7	70.050151	Communication Lab	0	0	2				25		25	50	1			
	AME0152	Engineering Graphics &														
8	, ((V))	Solid Modelling	0	0	3				25		25	50	1.5			
		MOOCs (For B.Tech.														
9		Hons. Degree)														
		TOTAL										800	17.5			

# NOIDA INSTITUTE OF ENGINEERING & TECHNOLOGY, GREATER NOIDA (An Autonomous Institute)

# **B. TECH. – CSE (DS)**

# **Evaluation Scheme SEMESTER II**

Sl. No	Subject	Subject	P	erio	ds	Ev	aluat	ion Schen	nes	Er Sem	este	150 150 150 150 100	Credi t
•	Codes	,	L	T	P	C T	T A	TOTA L	PS	TE	P E		
1	AAS0204	Mathematical Foundations - II	3	1	0	30	20	50		10 0		150	4
2	AAS0201A	Engineering Physics	3	1	0	30	20	50		10 0		150	4
3	ACSE0203	Design Thinking-I	3	1	0	30	20	50		10 0		150	4
4	ACSE0202	Problem Solving using Advanced Python	3	1	0	30	20	50		10 0		150	4
5		Foreign Language*	2	0	0	30	20	50		50		100	2
6	AAS0251A	Engineering Physics Lab	0	0	2				25		25	50	1
7	ACSE0252	Problem Solving using Advanced Python Lab	0	0	2				25		25	50	1
8	AME0251	Digital Manufacturing Practices	0	0	3				25		25	50	1.5
9		MOOCs (For B.Tech. Hons. Degree)											
		TOTAL										850	21.5

Mini Project or Internship (3-4 weeks) shall be conducted during summer break after II semester and will be assessed during III semester

#### \* List of MOOCs (NPTEL) Based Recommended Courses for first year B. Tech Students

- 1. Developing Soft Skills and personality-Odd Semester-8 Weeks-3 Credits
- 2. Enhancing Soft Skills and personality-Even Semester-8 Weeks-3 Credits

#### \* AICTE Guidelines in Model Curriculum:

A student will be eligible to get Under Graduate degree with Honours only, if he/she completes additional university recommended courses only (Equivalent to 20 credits; NPTEL Courses of 4 Weeks, 8 Weeks and 12 Weeks shall be of 2, 3 and 4 Credits respectively) through MOOCs. For registration to MOOCs Courses, the students shall follow NPTEL Site http://nptel.ac.in/ as per the NPTEL policy and norms. The students can register for these courses through NPTEL directly as per the course offering in Odd/Even Semesters at NPTEL. These NPTEL courses (recommended by the University) may be cleared during the B. Tech degree program (not necessary one course in each semester). After successful completion of these MooCs courses the students, shall, provide their successful completion NPTEL status/certificates to the University (COE) through their college of study only. The student shall be awarded Hons. Degree (on successful completion of MOOCS based 20 credit) only if he/she secures 7.50 or above CGPA and passed each subject of that Degree Programme in single attempt without any grace marks.

# \*Foreign Language:

- 1. AASL0202 French
- 2. AASL0203 German
- 3. AASL0204 Japanese

	B. TECH FIRST YEAR				
<b>Course Code</b>	AAS0104	L	T	Р	Credit
<b>Course Title</b>	Mathematical Foundations - I	3	1	0	4

**Course objective:** The objective of this course is to familiarize the graduate engineers with techniques in linear algebra, differential calculus-I, differential calculus-II and vector space. It aims to equip the students with standard concepts and tools from intermediate to advanced level that will enable them to tackle more advanced level of mathematics and applications that they would find useful in their disciplines.

**Pre-requisites:** Knowledge of Mathematics upto 12<sup>th</sup> standard.

# **Course Contents / Syllabus**

# UNIT-I Matrix Algebra 8 hours

Types of Matrices: Symmetric, Skew-symmetric and Orthogonal Matrices; Complex Matrices, Inverse and Rank of matrix using elementary transformations, System of linear equations, Characteristic equation, Cayley-Hamilton Theorem and its application, Eigen values and eigenvectors, Diagonalisation of a Matrix.

# UNIT-II Vector Space 10 hours

Vector spaces, basis, dimension, linear transformations, rank and nullity theorem, inner product spaces and Orthogonalization.

# UNIT-III Differential Calculus-I

8 hours

Successive Differentiation (nth order derivatives), Leibnitz theorem and itsapplication, Asymptotes, Curve tracing: Cartesian and Polar co-ordinates, Partial derivatives, Total derivative, Euler's Theorem for homogeneous functions.

# **UNIT-IV** Differential Calculus-II

8 hours

Taylor and Maclaurin's theorems for a function of one and two variables, Jacobians, Approximation of errors. Maxima and Minima of functions of several variables, Lagrange Method of Multipliers.

# UNIT-V Aptitude-I

8 hours

Simplification , Percentage , Profit, loss & discount , Average, Number & Series, Coding & decoding

# Course outcome: After completion of this course students are able to:

	1	
CO 1	Apply the concept of matrices to solve linear simultaneous equations and linear	K <sub>3</sub>
	transformation.	
CO 2	Explain the concept of vector space, linear transformation and orthogonalization.	K <sub>2</sub>
CO 3	Apply the concept of successive differentiation and partial differentiation to solve	$K_3$
	problems of Leibnitz theorems and total derivatives.	
CO 4	Apply partial differentiation for evaluating maxima, minima, series and Jacobians.	K <sub>3</sub>
CO 5	Solve the problems of Profit, Loss, Number & Series, Coding & decoding.	K <sub>3</sub>
T4 1	L L	

#### **Text books:**

- (1) B. V. Ramana, Higher Engineering Mathematics, Tata Mc Graw-Hill Publishing Company Ltd..
- (2) B. S. Grewal, Higher Engineering Mathematics, Khanna Publisher.
- (3) R K. Jain & S R K. Iyenger, Advance Engineering Mathematics, Narosa Publishing House.

#### **Reference Books:**

- (1) E. Kreyszig, Advance Engineering Mathematics, John Wiley & Sons.
- (2) Peter V. O'Neil, Advance Engineering Mathematics, Thomson (Cengage) Learning.
- (3) Maurice D. Weir, Joel Hass, Frank R. Giordano, Thomas, Calculus, Eleventh Edition, Pearson.
- (4) D. Poole, Linear Algebra: A Modern Introduction, 2nd Edition, Brooks/Cole.
- (5) Ray Wylie C and Louis C Barret, Advanced Engineering Mathematics, Tata Mc-Graw-Hill; Sixth Edition.
- (6) Veerarajan T., Engineering Mathematics for first year, Tata McGraw-Hill, New Delhi.
- (7) P. Sivaramakrishna Das and C. Vijayakumari, Engineering Mathematics, 1st Edition, Pearson India Education Services Pvt. Ltd
- (8) Advanced Engineering Mathematics. Chandrika Prasad, Reena Garg.
- (9) Engineering Mathemathics I. Reena Garg.
- (10)Quantitative Aptitude by R.S. Aggrawal.
- (11) A.R. Vasishtha, J.N. Sharma, Linear Algebra, Krishna Publication.

# Link:

Link:	
Unit 1	https://www.youtube.com/watch?v=kcL5WWJjmIU
	https://www.youtube.com/watch?v=VTHz4gjzsKI
	https://youtu.be/56dEt9EOZ_M
	https://www.youtube.com/watch?v=njDiwB43w80
	https://www.youtube.com/watch?v=N33SOw1A5fo
	https://www.youtube.com/watch?v=yLi8RxqfowA
	www.math.ku.edu/~lerner/LAnotes/Chapter5.pdf
	http://www.math.hawaii.edu/~lee/linear/sys-eq.pdf
	https://youtu.be/41Y38WjHbtE
	https://www.youtube.com/watch?v=4jcvZmMK_28
	https://www.youtube.com/watch?v=G4N8vJpf7hM
	https://www.youtube.com/watch?v=r5dIXpssvrA
	https://youtu.be/ZX5YnDMzwbs
	http://web.mit.edu/2.151/www/Handouts/CayleyHamilton.pdf
	https://www.youtube.com/watch?v=iKQESPLDnnI
	https://math.okstate.edu/people/binegar/3013-S99/3013-I16.pdf
	https://www.youtube.com/watch?v=kGdezES-bDU
Unit 2	https://youtu.be/0gHg5X6ng_4
	https://youtu.be/zvRdbPMEMUI
	https://youtu.be/ERfbtPBEYVA
	https://youtu.be/ZFQteSfxMss
Unit 3	https://www.youtube.com/watch?
l:Tectur	e. T.: Tutorial. P.: Practical. CT.: Class Test. TA: Teacher Assessment. PS: Practical Sessional. TE: Theory En

	a device and the first demands depart and divide
	v=tQxk5IX9S_8&list=PLbu_fGT0MPstS3DTIyqkUecSW_7axdxKe
	https://www.youtube.com/watch?v=U5sGFf0DjLs&t=34s
	https://www.youtube.com/watch?v=TCPPvRfHtXw
	https://www.youtube.com/watch?
	v=PkuPGKSacu0&list=PL2FUpm_Ld1Q3H00wVFuwjWOo1gtMXk1eb
	https://www.youtube.com/watch?v=QeWrQ9Fz3Wo&t=22s
	https://www.youtube.com/watch?v=5dFrWCE6bHg
	https://www.youtube.com/watch?v=WX6O9TiFYsA&t=110s
	https://www.youtube.com/watch?
	v=GII1ssdR2cg&list=PLhSp9OSVmeyK2yt8hdoo3Qze3O0Y67qaY
Unit 4	https://www.youtube.com/watch?v=6tQTRlbkbc8
	https://www.youtube.com/watch?v=McT-UsFx1Es
	https://www.youtube.com/watch?v=_1TNtFqiFQo
	https://www.youtube.com/watch?v=X6kp2o3mGtA
	https://www.youtube.com/watch?v=btLWNJdHzSQ
	https://www.youtube.com/watch?v=jiEaKYI0ATY
	https://www.youtube.com/watch?v=r6lDwJZmfGA
	https://www.youtube.com/watch?v=Jk9xMY4mPH8
	https://www.youtube.com/watch?v=fqq_UR4zhfI
	https://www.youtube.com/watch?v=G0V_yp0jz5c
	https://www.youtube.com/watch?v=9-tir2V3vYY
	https://www.youtube.com/watch?v=jGwA4hknYp4
Unit	https://www.GovernmentAdda.com
5	•

B.TECH FIRST YEAR						
<b>Course Code</b>	AEC0101	LTP	Credits			
<b>Course Title</b>	<b>Basic Electrical and Electronics Engineering</b>	3 1 0	4			

Energy Consumption. 4. To provide the knowledge of Diode, Display devices, Op-Amp, Sen application.	s, Earthing, and
	10
Concept of network, Active and passive elements, voltage and current sources, concept of linearity and linear network, unilateral and bilateral elements, source transformation, Kirchoff's Law: loop and nodal methods of analysis, star delta transformation, network theorems: Superposition theorem, Thevenin's theorem, Norton's theorem, maximum power transfer theorem.	10
STEADY STATE ANALYSIS OF AC CIRCUIT	10
<b>Single phase AC circuit</b> : AC fundamentals, concept of phasors, phasor representation of sinusoidally varying voltage and current, analysis of series and parallel RLC circuits, j-notation, Different types of power, power factor, resonance in series and parallel circuits.	
Three phase AC circuit: Advantages of three phase circuit, voltage and current relations in star and delta connections.	
SINGLE PHASE TRANSFORMER AND ELEMENTS OF POWER SYSTEM Single Phase Transformer: Principle of operation, construction, EMF equation, equivalent circuit, losses and efficiency.	09
Introduction to Elements of Power System: General layout of Power system, Components of Distribution system: Switch Fuse Unit (SFU), MCB, ELCB, MCCB, Importance of Earthing, Elementary calculations for energy consumption, Battery Backup.	
SEMICONDUCTOR DIODE AND THEIR APPLICATIONS  Introduction of Semiconductors: Intrinsic and Extrinsic P-N	10
	3. To impart elementary knowledge of Power System Components Energy Consumption.  4. To provide the knowledge of Diode, Display devices, Op-Amp, Sen application.  ites: Basic knowledge of 12th Physics and Mathematics  Course Contents / Syllabus  D.C CIRCUIT ANALYSIS AND NETWORK THEOREMS  Concept of network, Active and passive elements, voltage and current sources, concept of linearity and linear network, unilateral and bilateral elements, source transformation, Kirchoff's Law: loop and nodal methods of analysis, star delta transformation, network theorems: Superposition theorem, Thevenin's theorem, Norton's theorem, maximum power transfer theorem.  STEADY STATE ANALYSIS OF AC CIRCUIT  Single phase AC circuit: AC fundamentals, concept of phasors, phasor representation of sinusoidally varying voltage and current, analysis of series and parallel RLC circuits, j-notation, Different types of power, power factor, resonance in series and parallel circuits.  Three phase AC circuit: Advantages of three phase circuit, voltage and current relations in star and delta connections.  SINGLE PHASE TRANSFORMER AND ELEMENTS OF POWER SYSTEM  Single Phase Transformer: Principle of operation, construction, EMF equation, equivalent circuit, losses and efficiency.  Introduction to Elements of Power System: General layout of Power system, Components of Distribution system: Switch Fuse Unit (SFU), MCB, ELCB, MCCB, Importance of Earthing, Elementary calculations for energy consumption, Battery Backup.

	Wave rectification, Clippers, Breakdown Mechanism: Zener and Avalanche, Zener Diode as Shunt Regulator.	
	Display Devices Liquid Crystal Display (LCD), Light Emitting Diode (LED), Organic-	
	Light Emitting Diode (O-LED), 7- segment display.	
UNIT-V	OPERATIONAL AMPLIFIERS Introduction, Op-Amp Basic, Practical Op-Amp Circuits (Inverting Amplifier, Noninverting Amplifier, Summing Amplifier, Integrator, Differentiator).  Electronic Instrumentation	09
	Digital Multimeter (DMM), Types of sensor, Introduction to IoT and its application.	

# Course outcome: After successful completion of this course students will be able to

CO 1	Apply the principle of KVL/KCL and network theorems for analysis of
	D.C circuit.
CO 2	Analyze the steady state behavior of single phase and three phase AC electrical
	circuits.
CO 3	Illustrate and analyze the working principles of a single phase transformer,
	efficiency, and components of Power system, Earthing, and energy calculation.
CO 4	Explain the construction, working principle, and application of PN junction
	diode, Zener diode and Display devices.
CO 5	Explain the concept of Op-Amp, Digital multimeter, Sensors,IoT and its
	applications.

# Text books (Atleast3)

- 1. D. P. Kothari and I. J. Nagrath, "Basic Electrical Engineering", Tata McGraw Hill.
- 2. D. C. Kulshreshtha, "Basic Electrical Engineering", McGraw Hill.
- 3. C.L. Wadhwa, Basic Electrical Engineering, Pearson Education
- 4. J.B. Gupta, *Basic Electrical Engineering*, Kataria& Sons
- 5. Robert L. Boylestad / Louis Nashelsky "Electronic Devices and Circuit Theory", Latest Edition, Pearson Education.
- 6. H S Kalsi, "Electronic Instrumentation", Latest Edition, TMH Publication.

# **Reference Books (Atleast 3)**

- 1. E. Hughes, "Electrical and Electronics Technology", Pearson, 2010.
- 2. L. S. Bobrow, "Fundamentals of Electrical Engineering", Oxford University Press.
- 3. V. D. Toro, "Electrical Engineering Fundamentals", Pearson India.
- 4. David A. Bell, "Electronic Devices and Circuits", Latest Edition, Oxford University Press.
- 5. Jacob Millman, C.C. Halkias, Stayabratajit, "Electronic Devices and Circuits", Latest Edition, TMH.

NPTEL	/Yout	ube/ Faculty Video Link:
Unit 1	1.	https://youtu.be/FjaJEo7knF4
	2.	https://youtu.be/UsLbB5k9iuY
	3.	https://youtu.be/1QfNg965OyE
	4.	
Unit 2	5.	https://youtu.be/ulGKCeOoR88
	1.	https://youtu.be/YLGrugmDvc0
	2.	· ·
	3.	https://youtu.be/LM2G3cunKp4
	6.	https://youtu.be/S5464NnKOq4
Unit 3	1.	https://youtu.be/GgckE4H5AJE
	2.	https://youtu.be/OKkOif2JYRE
	3.	https://youtu.be/qSyUFp3Qk2I
	4.	https://youtu.be/GROtUE6ILc4
	7.	https://youtu.be/k_FqhE0uNEU
Unit 4	1.	https://youtu.be/EdUAecpYVWQ?
		list=PLwjK_iyK4LLBj2yTYPYKFKdF6kIg0ccP2
	2.	https://youtu.be/MZPeRlst8rQ
	3.	https://youtu.be/qQucInufX-s
	4.	https://youtu.be/tPFI2_PdCYA
	8.	https://youtu.be/zA-UtZ-s9GA
Unit 5	1.	https://youtu.be/AuZ00cQ0UrE?
		list=PLwjK_iyK4LLDBB1E9MFbxGCEnmMMOAXOH
	2.	https://youtu.be/aU24RWIgJVs?list=PLwjK_iyK4LLDBB1E
		https://youtu.be/c5NeTnp_poA
		https://youtu.be/KLGbPgls18k
	5.	https://youtu.be/UFJzQH3G1Ko?list=PLVrieKUj5RceFRq5MKy-f-
		EHdumStFPLt

# B. TECH FIRST YEAR

Course Code	ACSE0101	L	T	Р	Credit				
Course Title	Course Title Problem solving using Python		0	0	3				
Course object	Course objective:								
1	1 To impart knowledge of basic building blocks of Python programming								
2	To provide skills to design algorithms for problem solving								
3	To impart the knowledge of implementation and debugging of basic programs in Python								
4	To disseminate the knowledge of basic data structures								
5	To provide the knowledge of file system concepts and its application in								
	data handling								

**Pre-requisites:** Students are expected to be able to open command prompt window or terminal window, edit a text file, download and install software, and understand basic programming concepts.

# Course Contents / Syllabus

# UNIT-I Basics of python programming 8 hours

Introduction: Introduction to computer system, algorithms, Ethics and IT policy in company, Feature of object-oriented programming, A Brief History of Python, Applications areas of python, The Programming Cycle for Python, Python IDE, Interacting with Python Programs.

Elements of Python:keywords and identifiers, variables, data types and type conversion, operators in python, expressions in python, strings.

# UNIT-II Decision Control Statements

8 hours

Conditionals: Conditional statement in Python (if-else statement, its working and execution), Nested-if statement and elif statement in Python, Expression Evaluation & Float Representation.

Loops: Purpose and working of loops, while loop, For Loop, Nested Loops, Break and Continue, pass statement.

# UNIT-III Function and Modules

8 hours

Introduction of Function, calling a function, Function arguments, built in function, scope rules, Passing function to a function, recursion, Lambda functions

Modules and Packages: Importing Modules, writing own modules, Standard library modules, dir() Function, Packages in Python

# UNIT-IV BasicData structures in Python

8 hours

Strings: Basic operations, IndexingandSlicing of Strings, Comparing strings, Regular expressions.

Python BasicData Structure: Sequence, Unpacking Sequences, Mutable Sequences, Lists, List Comprehension, Looping in lists, Tuples, Sets, Dictionaries

# UNIT-V File and Exception handling

8 hours

Files and Directories: Introduction to File Handling in Python, Reading and Writing files, Additional file methods, Working with Directories.

Exception Handling, Errors, Run Time Errors, Handling IO Exception, Try-except statement, Raise, Assert

Searching & Sorting: Simple search & Binary search, Selection Sort, Merge Sort

Course of	outcome: At the end of course, the student will be able	to
CO 1	Write simple python programs.	$K_2$ , $K_3$
CO 2	Develop python programs using decision control statements	K <sub>3</sub> , K <sub>6</sub>
CO 3	Implement user defined functions and modules in python	$K_2$
CO 4	Implement python data structures –lists, tuples, set, dictionaries	$K_3$
CO 5	Perform input/output operations with files in python and implement searching, sorting and merging algorithms	$K_3, K_4$

#### Text books

- (1) Magnus Lie Hetland, "Beginning Python-From Novice to Professional"—Third Edition, Apress
- (2) Python Programming using Problem solving approach by ReemaThareja OXFORD Higher education
- (3) Kenneth A. Lambert, —Fundamentals of Python: First Programs, CENGAGE Learning, 2012.

# Reference Books

- (1) John V Guttag, —Introduction to Computation and Programming Using Python", Revised and expanded Edition, MIT Press, 2013
- (2) Charles Dierbach, —Introduction to Computer Science using Python: A Computational Problem Solving Focus, Wiley India Edition, 2013.
- (3) Allen B. Downey, "Think Python: How to Think Like a Computer Scientist", 2nd edition, Updated for Python 3, Shroff/O'Reilly Publishers, 2016
- (4) Robert Sedgewick, Kevin Wayne, Robert Dondero: Introduction to Programming in Python: An Inter-disciplinary Approach, Pearson India Education Services Pvt. Ltd., 2016.
- (5) Timothy A. Budd, —Exploring Python<sup>II</sup>, Mc-Graw Hill Education (India) Private Ltd., 2015.
- (6) Guido van Rossum and Fred L. Drake Jr, —An Introduction to Python Revised and updated for Python 3.2, Network Theory Ltd., 2011.

#### E-book and E-Content

- (1) https://www.pdfdrive.com/hacking-hacking-practical-guide-for-beginners-hacking-with-pythn-e182434771.html
- (2) https://www.pdfdrive.com/python-programming-python-programming-for-beginners-python-programming-for-intermediates-e180663309.html
- (3) https://www.pdfdrive.com/python-algorithms-mastering-basic-algorithms-in-the-python-

#### language-e175246184.html

- (4) https://www.pdfdrive.com/python-algorithms-mastering-basic-algorithms-in-the-python-language-e160968277.html
- (5) <a href="https://docs.python.org/3/library/index.html">https://docs.python.org/3/library/index.html</a>
- (6) https://www.w3schools.com/python/
- (7) https://www.py4e.com/materials

# Reference Links

- *Unit-1* https://nptel.ac.in/courses/106/106/106106182/
- *Unit-2* <u>https://nptel.ac.in/courses/106/106/106106212/</u>
- *Unit-3 https://nptel.ac.in/courses/106/106/106106145/*
- *Unit-4- https://nptel.ac.in/courses/106/106/106106145/*
- *Unit-5- https://nptel.ac.in/courses/106/106/106106145/*
- [Unit-2]- https://www.youtube.com/watch?v=PqFKRqpHrjw
- [Unit 3]- <a href="https://www.youtube.com/watch?v=m9n2f9lhtrw">https://www.youtube.com/watch?v=m9n2f9lhtrw</a>
  <a href="https://www.youtube.com/watch?v=oSPMmeaiQ68">https://www.youtube.com/watch?v=oSPMmeaiQ68</a>
- [Unit 4]- https://www.youtube.com/watch?v=ixEeeNjjOJ0&t=4s
- [Unit-5]- https://www.youtube.com/watch?v=NMTEjQ8-AJM
- After Completing Course Student may get certification in python using following links:

Link for Certification:

https://swayam.gov.in/nd1\_noc19\_cs41/preview

https://aktu.ict.iitk.ac.in/courses/python-programming-a-practical-approach/

# B. TECH FIRST YEAR

Course Code AASLO		AASL0101	LTP	Credit
Course T	Course Title Professional Communication			
Course ol	jecti	ve:		l
1	•	The objective of the course is to ensure that the students can	ı	
		communicate effectively, in clear and correct English, in a s		
		appropriate to the occasion.		
2	•	The course provides a foundation in the four basic skills LS	RW	
		(Listening, Speaking, Reading, Writing) of language learning	g,	
		aligned to an International Business English Certification.		
Pre-requi	sites:			
• The	studen	nt should be able to communicate in basic English and have	control ov	er simple
		al structures of English.		
		dents must take an assessment exam to ascertain their level of	skill in En	glish and
unde	ergo a	brief induction course in it.  Course Contents / Syllabus		
UNIT-I	1	· · · · · · · · · · · · · · · · · · ·	7 H	ours
		Introduction & Reading Skills on to ESP	/ 110	ours —
	_	asics (skimming, scanning, churning, & assimilation) omprehension		
⇒ Read				
	_	±	eading	
> Rea	ding te	xts for paraphrasing & note making; diagram, chart, picture re	eading	
<ul><li>Reac</li><li>Crit</li></ul>	ding te	xts for paraphrasing & note making; diagram, chart, picture reading of texts through suggested list of books		) Hour
> Read > Criti UNIT-II	ding te	xts for paraphrasing & note making; diagram, chart, picture reading of texts through suggested list of books  Writing Skills	10	
> Read > Criti UNIT-II > Voc	ding telecal real	xts for paraphrasing & note making; diagram, chart, picture reading of texts through suggested list of books	10	
> Read > Criti UNIT-II > Voc anto	ding te cal rea abulary	xts for paraphrasing & note making; diagram, chart, picture reading of texts through suggested list of books  Writing Skills  y building - word formation; root words, prefixes &s	10	
> Read > Critical Vocanto > Req > Con	ding te cal real real real real real real real re	xts for paraphrasing & note making; diagram, chart, picture reading of texts through suggested list of books  Writing Skills  y building - word formation; root words, prefixes &s homophones; abbreviations; one-word substitutes of a good sentence errors - subject-verb agreement and concord, tenses, a	uffixes; sy	ynonyms
> Read > Critical Control Cont	ding te	xts for paraphrasing & note making; diagram, chart, picture reading of texts through suggested list of books  Writing Skills  y building - word formation; root words, prefixes &s homophones; abbreviations; one-word substitutes of a good sentence errors - subject-verb agreement and concord, tenses, an	uffixes; sy	ynonyms
> Read > Critical Control Cont	abulary nyms; uisites nmon ctuation graph	xts for paraphrasing & note making; diagram, chart, picture reading of texts through suggested list of books  Writing Skills  y building - word formation; root words, prefixes &s homophones; abbreviations; one-word substitutes of a good sentence errors - subject-verb agreement and concord, tenses, an writing	uffixes; sy	ynonyms
> Read > Critical Control Cont	abulary nyms; uisites nmon ctuation graph cs of le	xts for paraphrasing & note making; diagram, chart, picture reading of texts through suggested list of books  Writing Skills  y building - word formation; root words, prefixes &s homophones; abbreviations; one-word substitutes of a good sentence errors - subject-verb agreement and concord, tenses, an writing etter &email writing; notice & memo writing	uffixes; sy	ynonyms
> Read > Criti UNIT-II > Voc anto > Req > Con pund > Para > Basi	abulary nyms; uisites nmon ctuation graph cs of lo	xts for paraphrasing & note making; diagram, chart, picture reading of texts through suggested list of books  Writing Skills  y building - word formation; root words, prefixes &s homophones; abbreviations; one-word substitutes of a good sentence errors - subject-verb agreement and concord, tenses, an writing etter &email writing; notice & memo writing  Listening Skills	uffixes; sy	ynonyms
> Read > Critical Control Cont	abulary nyms; uisites nmon etuation graph cs of le tess of	xts for paraphrasing & note making; diagram, chart, picture reading of texts through suggested list of books  Writing Skills  y building - word formation; root words, prefixes &s homophones; abbreviations; one-word substitutes of a good sentence errors - subject-verb agreement and concord, tenses, an writing etter &email writing; notice & memo writing  Listening Skills  listening	uffixes; sy	ynonyms
Read Critic Voc anto Req Con pund Para Basi UNIT-III Prod Typ	abulary nyms; uisites nmon etuation graph ces of le ees of li	xts for paraphrasing & note making; diagram, chart, picture reading of texts through suggested list of books  Writing Skills  y building - word formation; root words, prefixes &s homophones; abbreviations; one-word substitutes of a good sentence errors - subject-verb agreement and concord, tenses, a m writing etter &email writing; notice & memo writing  Listening Skills  listening stening	uffixes; sy	ynonyms
> Read > Crit:  UNIT-II > Voc anto > Req > Con pund > Para > Basi  UNIT-III > Prod > Typ > Ove	abulary nyms; uisites nmon ctuation graph cs of le ess of li rcomir	xts for paraphrasing & note making; diagram, chart, picture reading of texts through suggested list of books  Writing Skills  y building - word formation; root words, prefixes &s homophones; abbreviations; one-word substitutes of a good sentence errors - subject-verb agreement and concord, tenses, an writing etter &email writing; notice & memo writing  Listening Skills  listening stening agreement to listening	uffixes; sy	ynonyms
> Read > Critical Control Cont	abulary nyms; uisites nmon etuation graph ces of le eess of li recomin	xts for paraphrasing & note making; diagram, chart, picture reading of texts through suggested list of books  Writing Skills  y building - word formation; root words, prefixes &s homophones; abbreviations; one-word substitutes of a good sentence errors - subject-verb agreement and concord, tenses, an writing etter &email writing; notice & memo writing  Listening Skills  listening stening g barriers to listening fective listening	uffixes; sy	ynonyms
> Read > Critical Control Cont	abulary nyms; usites nmon etuation graph cess of le ees of li rcomin for effecises of	xts for paraphrasing & note making; diagram, chart, picture reading of texts through suggested list of books  Writing Skills  y building - word formation; root words, prefixes &s homophones; abbreviations; one-word substitutes of a good sentence errors - subject-verb agreement and concord, tenses, a memory writing etter &email writing; notice & memo writing  Listening Skills  listening stening g barriers to listening fective listening skills	uffixes; sy	ynonyms eposition Hour
> Read > Critical Cri	abulary nyms; uisites nmon etuation graph ces of le recomin for effectises of	xts for paraphrasing & note making; diagram, chart, picture reading of texts through suggested list of books  Writing Skills  y building - word formation; root words, prefixes &s homophones; abbreviations; one-word substitutes of a good sentence errors - subject-verb agreement and concord, tenses, a meriting etter &email writing; notice & memo writing  Listening Skills  listening stening on listening skills  Speaking Skills  Speaking Skills	uffixes; sy	ynonyms eposition Hour
> Read > Crit:  UNIT-II  > Voc anto > Req > Compund > Para > Basi  UNIT-III > Prod > Typ > Ove > Tips > Exer  UNIT-IV > Skil	abulary nyms; uisites nmon etuation graph cess of ligrocomin for effectives of the solution of	xts for paraphrasing & note making; diagram, chart, picture reading of texts through suggested list of books  Writing Skills  y building - word formation; root words, prefixes &s homophones; abbreviations; one-word substitutes of a good sentence errors - subject-verb agreement and concord, tenses, a meriting etter &email writing; notice & memo writing  Listening Skills  listening stening ag barriers to listening fective listening skills  Speaking Skills  Fective speaking	uffixes; sy	ynonyms eposition Hour
> Read > Critical Cri	abulary nyms; uisites nmon ctuation graph cess of le recomin for eff reises of lied ph	xts for paraphrasing & note making; diagram, chart, picture reading of texts through suggested list of books  Writing Skills  y building - word formation; root words, prefixes &s homophones; abbreviations; one-word substitutes of a good sentence errors - subject-verb agreement and concord, tenses, an writing etter &email writing; notice & memo writing  Listening Skills  listening stening in barriers to listening fective listening shills  Speaking Skills  Fective speaking nonetics - phoneme, syllable, word accent	uffixes; sy	ynonyms eposition Hour
> Read > Crit: UNIT-II  > Voc anto > Req > Con pund > Para > Basi UNIT-III > Prod > Typ > Ove > Tips > Exer UNIT-IV > Skil > App > Stre	abulary nyms; uisites nmon etuation graph ces of li recomin for efficies of lied phass, rhyterion and the second s	xts for paraphrasing & note making; diagram, chart, picture reading of texts through suggested list of books  Writing Skills  y building - word formation; root words, prefixes &s homophones; abbreviations; one-word substitutes of a good sentence errors - subject-verb agreement and concord, tenses, a newriting etter &email writing; notice & memo writing  Listening Skills  listening stening agreement to listening fective listening stening on listening skills  Speaking Skills  Fective speaking nonetics - phoneme, syllable, word accent thm intonation in English	uffixes; sy	ynonyms eposition Hour
> Read > Crit:  UNIT-II  > Voc anto > Req > Compund > Para > Basi  UNIT-III  > Prod > Typ > Ove > Tips > Exer  UNIT-IV  > Skil > App > Stre > Neu	abulary nyms; usites nmon ctuation graph cs of li ress of li recises of lied ph ss, rhyt tral access	xts for paraphrasing & note making; diagram, chart, picture reading of texts through suggested list of books  Writing Skills  y building - word formation; root words, prefixes &s homophones; abbreviations; one-word substitutes of a good sentence errors - subject-verb agreement and concord, tenses, a make writing etter &email writing; notice & memo writing  Listening Skills  listening stening on listening skills  Speaking Skills  fective speaking nonetics - phoneme, syllable, word accent thm intonation in English cent - difficulties of non-native speakers of English	uffixes; sy	
> Read > Crit:  UNIT-II  > Voc anto > Req > Compund > Para > Basi  UNIT-III  > Prod > Typ > Ove > Tips > Exer  UNIT-IV  > Skil > App > Stre > Neu	abulary nyms; uisites nmon etuation graph cs of le recomin for eff recises of lied ph ss, rhyu tral according v	xts for paraphrasing & note making; diagram, chart, picture reading of texts through suggested list of books  Writing Skills  y building - word formation; root words, prefixes &s homophones; abbreviations; one-word substitutes of a good sentence errors - subject-verb agreement and concord, tenses, a newriting etter &email writing; notice & memo writing  Listening Skills  listening stening agreement to listening fective listening stening on listening skills  Speaking Skills  Fective speaking nonetics - phoneme, syllable, word accent thm intonation in English	uffixes; sy	ynonyms eposition Hour

- ➤ Public speaking Kinesics, Chronemics, Proxemics
- ➤ Voice dynamics
- ➤ Basics of Presentation, PPT support
- > Online Presentations & Etiquette
- > Facing an Interview

#### **Course outcome:**

At the end of the course students will be able to

CO 1	Understand the basic objective of the course and comprehend texts for professional reading tasks in preparation for an International Certification in Business English.				
CO 2	Write professionally in simple and correct English.				
CO 3	Interpret listening tasks for better professional competence.				
CO 4	Recognize the elements of effective speaking with emphasis on applied phonetics.				
CO 5	Apply the skill of speaking at the workplace.				
Text books					

- 1. Cambridge English Business Benchmark (Pre-intermediate to Intermediate), 2nd edition, Norman Whitby, Cambridge University Press, 2006, UK.
- 2. Improve Your Writing ed. V.N. Arora and Laxmi Chandra, Oxford Univ. Press, 2001, New Delhi.
- 3. Technical Communication Principles and Practices by Meenakshi Raman & Sangeeta Sharma, Oxford Univ. Press, 2016, New Delhi.

#### **Reference Books**

- 1. Talbot, Fiona. Improve Your Global Business English Kogan Page, 2012.
- 2. Leech Geoffrey. Communicative Grammar of English Pearson Education Harlow, United Kingdom, 1994.
- 3. Sethi J. Course in Phonetics and Spoken EnglishPrentice Hall India Learning Private Limited; 2 edition (1999)
- 4. Rebecca Corfield. *Preparing the Perfect CV*. Kogan Page Publishers, 2009.
- 5. Anderson, Paul V. Technical communication. 8th ed. Cengage Learning, 2011.
- 6. IELTS 11: General Training with answers. Cambridge English

B. TECH FIRST YEAR						
<b>Course Code</b>	Course Code AEC0151 LTP Credit					
<b>Course Title</b>	Basic Electrical And Electronics Engineering Lab	0 0 2	01			

	Suggested list of Experiment					
Sr. No.	Name of Experiment	CO				
1	To Verify Kirchhoff's laws of a circuit	1				
2	To Verify Superposition Theorem of a circuit 1					
3	To Verify Thevenin's Theorem of a circuit	1				
4	To Verify Norton's Theorem of a circuit	1				
5	To Verify Maximum Power Transfer Theorem of a circuit	1				
6	Measurement of power and power factor in a single phase ac series inductive circuit and study improvement of power factor using capacitor	2				
7	Study of phenomenon of resonance in RLC series circuit and obtain resonant frequency.	2				
8	Determination of efficiency by load test on a single phase transformer having constant input voltage using stabilizer.	3				
9	Study and Calibration of single phase energy meter.	3				
10	To design half wave rectifier circuits using diode.	4				
11	To generate random numbers using 7-Segment display.	4				
12	Study of Cathode Ray Oscilloscope and measurement of different parameters using CRO.	4				
13	To design and perform Adder and Subtractor circuit using Op-Amp.	5				
14	To understand the concept of Wireless Home Automation System based on IoT for controlling lights and fans.	5				
15	To calculate and draw different electrical parameter using MATLAB/Simulink for a circuit.	1,4				
16	Energy audit of labs and rooms of different blocks.	3				
Lab Co	urse Outcome: After successful completion of this course students will be al	ole to:				
CO 1	Apply the principle of KVL/KCL and theorem to analysis DC Electric circuits.					
CO 2	Demonstrate the behavior of AC circuits connected to single phase AC supply an	d measu				
	power in single phase as well as three phase electrical circuits.					
CO 3	Calculate efficiency of a single phase transformer and energy consumption.					
CO 4	Understand the concept and applications of diode, Op-Amp,sensors and IoT.					

# NPTEL/ YouTube/ Faculty Video Link:

1. Virtual Lab Website"<a href="http://www.vlab.co.in/">http://www.vlab.co.in/</a>

# **B. TECH FIRST YEAR**

Lab Code		ACSE0151	LTP	Credit	
Lab Ti	tle	Problem Solving using Python Lab	0 0 2	01	
Course	outcon	ne: At the end of course, the student will be	able to		
CO 1	Write si	imple python programs.		K <sub>2</sub> , K <sub>3</sub>	
CO 2		ent python programs using decision control statements		K <sub>3</sub> , K <sub>6</sub>	
CO 3	Writing	es	$K_2$		
CO 4		ent programs using python data structures —lists, t		K <sub>3</sub>	
CO 5	Write p	rograms to perform input/output operations on files		K <sub>3</sub> , K <sub>4</sub>	
List of	Experi	ment:			
		List of Fundamental Programs			
S.N.		Program Title		Category	
1	Python	Program to print "Hello Python"		Basic	
2	Python	Program to read and print values of variables of different of	data types.	Basic	
3	Python	Program to perform arithmetic operations on two integer n	numbers	Basic	
4	Python	Program to Swap two numbers		Basic	
5	Python	Program to convert degree Fahrenheit into degree Celsius		Operators	
6	Python	Program to demonstrate the use of relational operators.		Operators	
7	Python Program to understand the working of bitwise and logical operators.				
8	Python Program to calculate roots of a quadratic equation.				
9	Python	Python Program to check whether a year is leap year or not.			
10	Python	Program to find smallest number among three numbers.		Conditiona	
11	Python	Program to make a simple calculator.		Conditiona	
12	Python	Program to find the factorial of an integer number.		Loop	
13	Python	Program to find the reverse of an integer number.		Loop	
14	Python	Program to find and print all prime numbers in a list.		Loop	
15	Python	Program to Find the Sum of 'n' Natural Numbers		Loop	
16	Python	Program to print sum of series: $-1/2 + 2/3 + 3/4 + \dots + n/(n)$	n+1)	Loop	
17	Python	Program to print pattern using nested loop		Loop	
18	Python	Program to Display the multiplication Table of an Integer		Loop	
19	Python	Program to Print the Fibonacci sequence		Loop	
20	Python	Program to Check Armstrong Number		Loop	
21	Python Program to Find Armstrong Number in an Interval			Loop	
22	Python	Program to check Using function whether a passed string i	is	Function	
	palindrome or not				
23	Python	Program using function that takes a number as a parameter	r, check	Function	
	whether the number is prime or not.				
24	Pythonl	Program using function that computes gcd of two given nu	mbers.	Function	
25	Python	Program to Find LCM of two or more given numbers.		Function	

	The first line contains the original string s. The second line contains a single into	eger a. The ith				
	If yes print "YES" otherwise "NO". Input					
	Check If FIRSTCHARSTRING is an Anagram of any substring of the Original	al string.				
	say FIRSTCHARSTRING.	money sums,				
	are performed the accumulated first character as noted previously will form a					
	After each rotation make a note of the first character of the rotated String, after	er all rotation				
	Rotate a given String in the specified direction by specified magnitude.					
1.	Problem Description					
1.	String Rotation					
S.No.	Word Problem Experiments					
46	Python Program to sort a set of given numbers using Bubble sort	Sorting				
45	Python Program to implement linear and binary search	Searching				
		Handling				
44	Python Program to understand the concept of Exception Handling	Exception				
43	Python Program that fetches data from a given url and write it in a file.	File				
.2	white spaces, lines, tabs, vowels and consonants in that file.					
42	Python Program that reads data from a file and calculates percentage of	File				
41	Python Program that inverts a dictionary.	Dictionary				
	English language and display their meaning in both languages.					
	Hindi language and their corresponding Hindi Sanskrit. Take all words from					
70	corresponding Hindi words. Define dictionary that has a list of words in	Dictionary				
40	Python Program that has a set of words in English language and their	Dictionary				
39	Python Program to swap two values using tuple assignment.	Tuple				
30	and reprint them.	List				
38	Python Program that has a nested list to store toppers details. Edit the details	List				
37	with 7, 8 or 9 followed by 9 digits.  Python Program to implement various methods of a list.	List				
36	Python Program that validates given mobile number. Number should start	String				
35	Python Program that implements different string methods.	String				
34	Python Program to Find Factorial of Number Using Recursion	Recursion				
33	Python Program to Display Fibonacci Sequence Using Recursion	Recursion				
32	Python Program to Sort Words in Alphabetic Order	Sorting				
31	Python Program to Transpose a Matrix	Loop				
30	Python Program to Multiply Two Matrices	Loop				
29	Python Program to Add Two Matrices Loop					
28	Python Program to Display Calendar Loop					
27	Python Program To Find ASCII value of a character	Basic				
26	Python Program to Convert Decimal to Binary, Octal and Hexadecimal	Function				

of the next q lines contains character d[i] denoting direction and integer r[i] denoting the magnitude.

### **Constraints**

1 <= Length of original string <= 30

 $1 \le q \le 10$ 

## **Output**

YES or NO

# **Explanation**

## Example 1

#### Input

carrace

3

 $L_2$ 

R 2

L 3

# Output

NO

#### **Explanation**

After applying all the rotations, the FIRSTCHARSTRING string will be "rcr" which is not anagram of any sub string of original string "carrace".

#### 2. Jurassic Park

# **Problem Description**

Smilodon is a ferocious animal which used to live during the Pleistocene epoch (2.5 mya—10,000 years ago). Scientists successfully created few smilodons in an experimental DNA research. A park is established and those smilodons are kept in a cage for visitors.

This park consists of Grasslands(G), Mountains(M) and Waterbodies(W) and it has three gates (situated in grasslands only). Below is a sample layout.

W	М	G	G	G	G
М	G	W	G	М	М
G	G	G	G	G	G
W	G	G	М	W	G

Before opening the park, club authority decides to calculate Safety index of the park. The procedure of the calculation is described below. Please help them to calculate.

Safety Index calculation

Assume a person stands on grassland(x) and a Smilodon escapes from the cage situated on grassland(y). If the person can escape from any of those three gates before the Smilodon able to catch him, then the grassland(x) is called safe else it is unsafe. A person and a Smilodon both take 1 second to move from one area to another adjacent area(top, bottom, left or right) but a person can move only over grasslands though Smilodon can move over

grasslands and mountains.

If any grassland is unreachable for Smilodon(maybe it is unreachable for any person also), to increase safe index value Club Authority use to mark those grasslands as safe land. Explained below

W	М	G	G	G	G	
М	G	W	G(x)	М	М	
G	W	G	G(y)	G	G	
W	G(z)	W	М	W	G	E



For the above layout, there is only one gate at (4,6)

Y is the position of Smilodon's cage

X is not safe area

Z is a safe area as is it not possible for smilodon to reach z

Safety index=(total grassland areas which are safe\*100)/total grassland area

#### **Constraints**

- i.  $3 \le R, C \le 10^3$
- ii. Gates are situated on grasslands only and at the edge of the park
- iii. The cage is also situated in grassland only
- iv. The position of the cage and the position of three gates are different

## **Input Format**

The first line of the input contains two space-separated integers R and C, denoting the size of the park (R\*C)

The second line contains eight space-separated integers where

First two integers represent the position of the first gate

3rd and 4th integers represent the position of second gate

5th and 6th integers represent the position of third gate respectively

The last two integers represent the position of the cage

Next R lines, each contains space separated C number of characters. These R lines represent the park layout.

# Output

Safety Index accurate up to two decimal places using Half-up Rounding method

# Explanation Example 1

# Input

44

1 1 2 1 3 1 1 3

G GGG

GWWM

GGWW

MGMM

#### Output

75.00

# 3. Bank Compare

# **Problem Description**

There are two banks; Bank A and Bank B. Their interest rates vary. You have received offers from both bank in terms of annual rate of interest, tenure and variations of rate of interest over the entire tenure.

You have to choose the offer which costs you least interest and reject the other.

Do the computation and make a wise choice.

The loan repayment happens at a monthly frequency and Equated Monthly Installment (EMI) is calculated using the formula given below:

EMI = loanAmount \* monthlyInterestRate/( 1 - 1 / (1

+monthlyInterestRate)^(numberOfYears \* 12))

#### **Constraints**

- i.  $1 \le P \le 1000000$
- ii.  $1 \le T \le 50$
- iii. 1<= N1 <= 30
- iv.  $1 \le N2 \le 30$

# **Input Format**

First line : P – principal (Loan Amount) Second line : T – Total Tenure (in years).

Third Line: N1 is number of slabs of interest rates for a given period by Bank A. First slab starts from first year and second slab starts from end of first slab and so on.

Next N1 line will contain the interest rate and their period.

After N1 lines we will receive N2 viz. the number of slabs offered by second bank.

Next N2 lines are number of slabs of interest rates for a given period by Bank B. First slab starts from first year and second slab starts from end of first slab and so on.

The period and rate will be delimited by single white space.

# Output

Your decision – either Bank A or Bank B.

#### **Explanation**

# Example 1

#### Input

10000

20

3

5 9.5

10 9.6

5 8.5

3

10 6.9

5 8.5

5 7.9

### **Output**

Bank B

#### 4. Cross Words

#### **Problem Description**

A crossword puzzle is a square grid with black and blank squares, containing clue numbers (according to a set of rules) on some of the squares. The puzzle is solved by obtaining the solutions to a set of clues corresponding to the clue numbers.

The solved puzzle has one letter in each of the blank square, which represent a sequence of letters (consisting of one or more words in English or occasionally other languages) running along the rows (called "Across", or "A") or along the columns (called "Down" or "D"). Each numbered square is the beginning of an Across solution or a Down solution. Some of the across and down solutions will intersect at a blank square, and if the solutions are consistent, both of them will have the same letter at the intersecting square.

In this problem, you will be given the specifications of the grid, and the solutions in some random order. The problem is to number the grid appropriately, and associate the answers consistently with the clue numbers on the grid, both as Across solutions and as Down solutions, so that the intersecting blank squares have the same letter in both solutions.

Rules for Clue Numbering

The clue numbers are given sequentially going row wise (Row 1 first, and then row2 and so on)

Only blank squares are given a clue number

A blank square is given a clue number if either of the following conditions exist (only one number is given even if both the conditions are satisfied)

It has a blank square to its right, and it has no blank square to its left (it has a black square to its left, or it is in the first column). This is the beginning of an Across solution with that number

It has a blank square below it, and no blank square above it (it has a black square above it or it is in the first row). This is the beginning of a Down solution with that number

#### **Constraints**

- i. 5<=N<=15
- ii. 5<=M<=50

#### **Input Format**

The input consists of two parts, the grid part and the solution part

The first line of the grid part consists of a number, N, the size of the grid (the overall grid is N x N) squares. The next N lines correspond to the N rows of the grid. Each line is comma separated, and has number of pairs of numbers, the first giving the position (column) of the beginning of a black square block, and the next giving the length of the block. If there are no black squares in a row, the pair "0,0" will be specified. For example, if a line contains "2,3,7,1,14,2", columns 2,3,4 (a block of 3 starting with 2), 7 (a block of

1 starting with 7) and 14,15 (a block of 2 starting with 14) are black in the corresponding row.

The solution part of the input appears after the grid part. The first line of the solution part contains M, the number of solutions. The M subsequent lines consist of a sequence of letters corresponding to a solution for one of the Across and Down clues. All solutions will be in upper case (Capital letters)

# Output

The output is a set of M comma separated lines. Each line corresponds to a solution, and consists of three parts, the clue number, the letter A or D (corresponding to Across or Down) and the solution in to that clue (in upper case)

The output must be in increasing clue number order. If a clue number has both an Across and a Down solution, they must come in separate lines, with the Across solution coming before the Down solution.

# **Explanation**

#### Example 1

# Input

5

5.1

1,1,3,1,5,1

0,0

1,1,3,1,5,1

1,1

5

**EVEN** 

ACNE

**CALVE** 

**PLEAS** 

**EVADE** 

## Output

1,A,ACNE

2,D,CALVE

3,D,EVADE

4,A,PLEAS

5.A.EVEN

#### 5. Skateboard

#### **Problem Description**

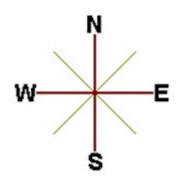
The amusement park at Patagonia has introduced a new skateboard competition. The skating surface is a grid of N x N squares. Most squares are so constructed with slopes that it is possible to direct the skateboard in any of up to three directions of the possible four (North ,East, South or West, represented by the letters N, E, S and W respectively). Some

squares however have a deep drop from the adjacent square from which it is impossible to go to any adjacent square. These are represented by D (for Drop) in that square. The objective is to maneuver the skateboard to reach the South East corner of the grid, marked F.

Each contestant is given a map of the grid, which shows where the Drop squares are (marked D), where the Final destination is (marked F), and, for each other square, the directions it is possible to maneuver the skateboard in that square.

The contestant draws lots to determine which of the squares on the boundaries of the grid on the North or the West of the grid (the top or the left in the diagram) he or she should start in. Then, using a map of the grid, he or she needs to try to reach the South East corner destination by maneuvering the skateboard.

ES	ES	SE	ES	ES	S
SE	ES	SE	ES	ES	S
ES	ES	SE	ES	SE	S
ES	SE	В	SE	E	D
SE	ES	D	WSE	MES	MS
	E	ME	E	E	F



In some cases, it is impossible to reach the destination. For example, in the diagram above, if one starts at the North East corner (top right in the diagram), the only way is to go is South, until the Drop square is reached (three squares South), and the contestant is stuck there.

A contestant asks you to figure out the number of squares at the North or West boundary (top or left boundary in the map) from which it is feasible to reach the destination.

#### **Constraints**

i. 
$$5 \le N \le 50$$

#### **Input Format**

The first line of the input is a positive integer N, which is the number of squares in each side of the grid.

The next N lines have a N strings of characters representing the contents of the map for that corresponding row. Each string may be F, representing the Final destination, D, representing a drop square, or a set of up to three of the possible four directions (N,E,S,W) in some random order. These represent the directions in which the contestant can maneuver the skateboard when in that square.

#### Output

The output is one line with the number of North or West border squares from which there is a safe way to maneuver the skateboard to the final destination.

# **Explanation**

Example 1

# Input

6

ES,ES,SE,ES,ES,S

SE,ES,SE,ES,ES,S

ES,ES,SE,ES,SE,S

ES,SE,ES,SE,E,D

SE,ES,D,WSE,NES,NS

E,E,NE,E,E,F

#### **Output**

9

#### 6. Chakravyuha

## **Problem Description**

During the battle of Mahabharat, when Arjuna was far away in the battlefield, Guru Drona made a Chakravyuha formation of the Kaurava army to capture YudhisthirMaharaj. Abhimanyu, young son of Arjuna was the only one amongst the remaining Pandava army who knew how to crack the Chakravyuha. He took it upon himself to take the battle to the enemies.

Abhimanyu knew how to get power points when cracking the Chakravyuha. So great was his prowess that rest of the Pandava army could not keep pace with his advances. Worried at the rest of the army falling behind, YudhisthirMaharaj needs your help to track of Abhimanyu's advances. Write a program that tracks how many power points Abhimanyu has collected and also uncover his trail

A Chakravyuha is a wheel-like formation. Pictorially it is depicted as below




Fig 1. Chakravyuha

A Chakravyuha has a very well-defined co-ordinate system. Each point on the co-ordinate system is manned by a certain unit of the army. The Commander-In-Chief is always located at the centre of the army to better co-ordinate his forces. The only way to crack the Chakravyuha is to defeat the units in sequential order.

A Sequential order of units differs structurally based on the radius of the Chakra. The radius can be thought of as length or breadth of the matrix depicted above. The structure i.e. placement of units in sequential order is as shown below

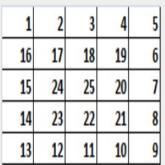


Fig 2. Army unit placements in Chakravyuha of size 5

The entry point of the Chakravyuha is always at the (0,0) co-ordinate of the matrix above. This is where the 1st army unit guards. From (0,0) i.e. 1st unit Abhimanyu has to march towards the center at (2,2) where the 25th i.e. the last of the enemy army unit guards. Remember that he has to proceed by destroying the units in sequential fashion. After destroying the first unit, Abhimanyu gets a power point. Thereafter, he gets one after destroying army units which are multiples of 11. You should also be a in a position to tell YudhisthirMaharaj the location at which Abhimanyu collected his power points.

## **Input Format:**

First line of input will be length as well as breadth of the army units, say N

#### **Output Format:**

- Print NxN matrix depicting the placement of army units, with unit numbers delimited by (\t) Tab character
- Print Total power points collected
- Print coordinates of power points collected in sequential fashion (one per line)
- Constraints:  $0 < N \le 100$

### Sample Input and Output

S.	Input	Output
NO.		
1	2	1 2
		4 3
		Total Power points: 1
		(0,0)
2	5	1 2 3 4 5
		16 17 18 19 6
		15 24 25 20 7
		14 23 22 21 8
		13 12 11 10 9

	Total Power points : 3
	(0,0)
	(4,2)
	(3,2)

# 7. Exam Efficiency

## **Problem Description**

In an examination with multiple choice questions, the following is the exam question pattern.

- X1 number of One mark questions, having negative score of -1 for answering wrong
- X2 number of Two mark questions, having negative score of -1 and -2 for one or both options wrong
- X3 number of Three mark questions, having negative score of -1, -2 and -3 for one, two or all three options wrong
- Score Required to Pass the exam: Y
- For 1,2 and 3 mark questions, 1,2 and 3 options must be selected. Simply put, once has to attempt to answer all questions against all options.

Identify the minimum accuracy rate required for each type of question to crack the exam. Calculations must be done up to 11 precision and printing up to 2 digit precision with ceil value

#### **Input Format:**

First line contains number of one mark questions denoted by X1,

Second line contains number of two mark questions denoted by X2

Third line contains number of three mark questions denoted by X3

Fourth line contains number of marks required to pass the exam denoted by Y.

#### **Output Format:**

Minimum Accuracy rate required for one mark question is 80%

Minimum Accuracy rate required for Two mark question is 83.33%

Minimum Accuracy rate required for Three mark question is 90%

**Note:** - If the mark required to pass the exam can be achieved by attempting without attempting any particular type of question then show message similar to, One mark question need not be attempted, so no minimum accuracy rate applicable

# Sample Input and Output

S.No	Input	Output	Explanation
•			
1	20	One mark questions need not be	If one got full marks in two
	30	attempted, so no minimum	marks question and three
	30	accuracy rate applicable.	marks question then total
	120	Minimum Accuracy rate required	accuracy can be 0 in one
		for Two mark question is 58.33%	mark question
		_	_

		Minimum Accuracy rate required	In same way it will be done	
		for Three mark question is 72.23%	for two marks and three	
			marks question	
2	20	Minimum Accuracy rate required	If one got full marks in two	
	30	for one mark question is 100%	marks question and three	
	30	Minimum Accuracy rate required	marks question then total	
	170	for Two mark question is 100%	accuracy should be 100% in	
		Minimum Accuracy rate required	one mark question to pass the	
		for Three mark question is 100%	exam.	
			In same way it will be done	
			for two marks and three	
			marks question	

# 8. Calculate Salary and PF

# **Problem Description**

Calculate the Final Salary & Final Accumulated PF of an Employee working in ABC Company Pvt. Ltd. The Company gives two Increments (i.e. Financial Year Increment & Anniversary Increment) to an Employee in a Particular Year.

The Employee must have Completed 1 Year to be Eligible for the Financial Year Increment. The Employee who are joining in the month of Financial Year Change (i.e. April) are considered as the Luckiest Employee's, because after completion of 1 Year, they get Two Increments

(Financial Year Increment & Anniversary Increment).

Rate of Interest for the Financial Year Increment = 11%.

Rate of Interest for the Anniversary Increment = 12%.

From 4th Year, the Financial Year Increment will be revised to 9%.

From 8th Year, the Financial Year Increment will be revised to 6%.

The Company is giving special Increment for the Employee who have completed 4 years & 8 years respectively.

So, the Anniversary Increment of the Employee for the 4th Year will be 20% and the Anniversary Increment of the Employee for the 8th year will be 15%.

Calculate the Final Salary after N number of Years as well as Calculate the Accumulated PF of the Employee after N number of Years.

Please Note that, the Rate of Interest for calculating PF for a Particular Month is 12%. Moreover, take the upper Limit of the amount if it is in decimal (For e.g. - If any Amount turns out to be 1250.02, take 1251 for the Calculation.)

#### **Input Format:**

- i. Joining Date in dd/mm/yy format
- ii. Current CTC.
- iii. Number of Years for PF & Salary Calculation.

#### **Output Format:**

- i. Salary after the Specified Number of Years (i.e. CTC after N number of Years) in the following format
   Final Salary =
- ii. Accumulated PF of the Employee after N number of Years in the following

Final Accumulated PF =

#### **Constraints:**

Calculation should be done upto 11-digit precision and output should be printed with ceil value

# Sample Input and Output

S.No.	Input	Output
1	5	Final Salary = 13924
	01/01/2016	Final Accumulated PF = 2665
	10000	
	2	
2	19/01/2016	Final Salary = 14718
	6500	Final Accumulated PF = 4343
	4	

#### 9. ISL Schedule

## **Problem Description**

The Indian Soccer League (ISL) is an annual football tournament.

The group stage of ISL features N teams playing against each other with following set of rules:

- i. N teams play against each other twice once at Home and once Away
- ii. A team can play only one match per day
- iii. A team cannot play matches on consecutive days
- iv. A team cannot play more than two back to back Home or Away matches
- v. Number of matches in a day has following constraints
  - a. The match pattern that needs to be followed is -
    - Day 1 has two matches and Day 2 has one match,
    - Day 3 has two matches and Day 4 has one match and so on
  - b. There can never be 3 or more matches in a day
- vi. Gap between two successive matches of a team cannot exceed floor(N/2) days where floor is the mathematical function floor()
- vii. Derby Matches (any one)
  - a. At least half of the derby matches should be on weekend
  - b. At least half of the weekend matches should be derby matches

Your task is to generate a schedule abiding to above rules.

#### **Input Format:**

First line contains number of teams (N).

Next line contains state ID of teams, delimited by space

# **Output Format:**

Match format: Ta-vs-Tb

where Ta is the home team with id a and Tb is the away team with id b.

For each day print the match(es) in following format:-

Two matches:- "#D Ta-vs-Tb Tm-vs-Tn"

One match:- "#D Tx-vs-Ty"

where D is the day id and [a, b, m, n, x, y] are team ids.

#### **Constraints:**

i. 
$$8 \le N \le 100$$

#### Note:

- Team ids are unique and have value between 1 to N
- Day id starts with 1
- Every 6th and 7th day are weekends
- Derby is a football match between two teams from the same state

## **Sample Input and Output**

S.No.	Input	Output
1	8	#1 T1-vs-T6 T3-vs-T5
	12543166	#2 T7-vs-T4
		#3and so on

**Note:** - There can be multiple correct answers for the same test cases. For better understanding of test case refer this PDF. This PDF contains one of the correct answer for a test case.

# **Explanation:**

There are 8 teams with following information: -

Team ID	1	2	3	4	5	6	7	8
State ID	1	2	5	4	3	1	6	6

# **10.** Longest Possible Route

#### **Problem Description**

Given an MxN matrix, with a few hurdles arbitrarily placed, calculate the cost of longest possible route from point A to point B within the matrix.

#### **Input Format:**

- i. First line contains 2 numbers delimited by whitespace where, first number M is number of rows and second number N is number of columns
- ii. Second line contains number of hurdles H followed by H lines, each line will contain one hurdle point in the matrix.
- iii. Next line will contain point A, starting point in the matrix.
- iv. Next line will contain point B, stop point in the matrix.

## **Output Format:**

Output should display the length of the longest route from point A to point B in the matrix.

#### **Constraints:**

- i. The cost from one position to another will be 1 unit.
- ii. A location once visited in a particular path cannot be visited again.
- iii. A route will only consider adjacent hops. The route cannot consist of diagonal hops.
- iv. The position with a hurdle cannot be visited.
- v. The values MxN signifies that the matrix consists of rows ranging from 0 to M-1 and columns ranging from 0 to N-1.
- vi. If the destination is not reachable or source/ destination overlap with hurdles, print cost as -1.

# **Sample Input and Output**

-		Outpu	
S. No.	Input	Outpu	Explanation
		t	
1	3 10	24	Here matrix will be of size 3x10 matrix with a hurdle at
	3		(1,2),(1,5) and $(1,8)$ with starting point A(0,0) and stop point
	1 2		B(1,7)
	1 5		
	1 8		3 10
	0 0		3 (no. of hurdles )
	1 7		1 2
			1 5
			1 8
			0 0 (position of A)
			1 7 (position of B)
			(->) count is 24. So final answer will be 24. No other route
			longer than this one is possible in this matrix.
2	2 2	-1	No path is possible in this 2*2 matrix so answer is -1
	1		
	0 0		
	1 1		
	0.0		

# 11. Min Product array

#### **Problem Description**

The task is to find the minimum sum of Products of two arrays of the same size, given that k modifications are allowed on the first array. In each modification, one array element of the first array can either be increased or decreased by 2.

**Note-** the product sum is Summation (A[i]\*B[i]) for all i from 1 to n where n is the size of both arrays

## **Input Format:**

- i. First line of the input contains n and k delimited by whitespace
- ii. Second line contains the Array A (modifiable array) with its values delimited by spaces
- iii. Third line contains the Array B (non-modifiable array) with its values delimited by spaces

# **Output Format:**

Output the minimum sum of products of the two arrays

#### **Constraints:**

- i.  $1 \le N \le 10^5$
- ii.  $0 \le |A[i]|, |B[i]| \le 10^5$
- iii.  $0 \le K \le 10^{9}$

## **Sample Input and Output**

S.No.	Input	Output
1	3 5	-31
	1 2 -3	
	-2 3 -5	
2	5 3	25
	2 3 4 5 4	
	3 4 2 3 2	

# **Explanation for sample 1:**

Here total numbers are 3 and total modifications allowed are 5. So we modified A[2], which is -3 and increased it by 10 (as 5 modifications are allowed). Now final sum will be (1 \* -2) + (2 \* 3) + (7 \* -5)

$$-2 + 6 - 35$$

-31

-31 is final answer.

## **Explanation for sample 2:**

Here total numbers are 5 and total modifications allowed are 3. So we modified A[1], which is 3 and decreased it by 6 (as 3 modifications are allowed).

Now final sum will be

$$(2 * 3) + (-3 * 4) + (4 * 2) + (5 * 3) + (4 * 2)$$

$$6 - 12 + 8 + 15 + 8$$

25

25 is final answer.

#### 12. Consecutive Prime Sum

#### **Problem Description**

Some prime numbers can be expressed as a sum of other consecutive prime numbers. For example, 5 = 2 + 3, 17 = 2 + 3 + 5 + 7, 41 = 2 + 3 + 5 + 7 + 11 + 13. Your task is to find out how many prime numbers which satisfy this property are present in the range 3 to N

subject to a constraint that summation should always start with number 2.

Write code to find out the number of prime numbers that satisfy the above-mentioned property in a given range.

S.	Input	Outpu	Comment
No.		t	
1	20	2	(Below 20, there are 2 such members: 5 and 17)
			5 = 2+3
			17 = 2+3+5+7
2	15	1	

# **Input Format:**

First line contains a number N

# **Output Format:**

Print the total number of all such prime numbers which are less than or equal to N.

#### **Constraints:**

2<N<=12,000,000,000

# 13. kth largest factor of N

#### **Problem Description**

A positive integer d is said to be a factor of another positive integer N if when N is divided by d, the remainder obtained is zero. For example, for number 12, there are 6 factors 1, 2, 3, 4, 6, 12. Every positive integer k has at least two factors, 1 and the number k itself. Given two positive integers N and k, write a program to print the kth largest factor of N.

## **Input Format:**

The input is a comma-separated list of positive integer pairs (N, k)

#### **Output Format:**

The kth highest factor of N. If N does not have k factors, the output should be 1.

#### **Constraints:**

1<N<10000000000. 1<k<600. You can assume that N will have no prime factors which are larger than 13.

# Example 1

# **Input:**

12,3

## **Output:**

4

#### **Explanation:**

N is 12, k is 3. The factors of 12 are (1,2,3,4,6,12). The highest factor is 12 and the third largest factor is 4. The output must be 4

# 14. | Coins Distribution Question (or Coins Required Question)

# **Problem Description**

Find the minimum number of coins required to form any value between 1 to N, both inclusive. Cumulative value of coins should not exceed N. Coin denominations are 1 Rupee, 2 Rupee and 5 Rupee.

Let's understand the problem using the following example. Consider the value of N is 13, then the minimum number of coins required to formulate any value between 1 and 13, is 6. One 5 Rupee, three 2 Rupee and two 1 Rupee coins are required to realize any value between 1 and 13. Hence this is the answer.

However, if one takes two 5 Rupee coins, one 2 rupee coins and two 1 rupee coins, then to all values between 1 and 13 are achieved. But since the cumulative value of all coins equals 14, i.e., exceeds 13, this is not the answer.

#### **Input Format**

A single integer value

### **Output Format**

Four Space separated Integer Values

1st – Total Number of coins

2nd – number of 5 Rupee coins.

3rd – number of 2 Rupee coins.

4th – number of 1 Rupee coins.

#### **Constraints**

0<n<1000

# **Sample Input:**

13

#### **Sample Output:**

6132

S. NO.	Debugging Experiments
1.	Write error/output in the following code.
	# abc.py
	deffunc(n):
	return $n + 10$
	func('Hello')
2.	Write the output of the following code.
	if not a or b:
	print 1
	elif not a or not b and c:
	print 2
	elif not a or b or not b and a:

```
print 3
      else:
        print 4
      Write error/output in the following code.
3.
      count = 1
      defdoThis():
        global count
        for i in (1, 2, 3):
           count += 1
      doThis()
      print count
      Write the output of the following code.
4.
      check1 = ['Learn', 'Quiz', 'Practice', 'Contribute']
      check2 = check1
      check3 = check1[:]
      check2[0] = 'Code'
      check3[1] = 'Mcq'
      count = 0
      for c in (check1, check2, check3):
        if c[0] == 'Code':
           count += 1
        if c[1] == 'Mcq':
           count += 10
      print count
      What is the output of the following program?
5.
      D = dict()
      for x in enumerate(range(2)):
        D[x[0]] = x[1]
        D[x[1]+7] = x[0]
      print(D)
```

```
What is the output/error in the following program?
6.
      D = \{1: 1, 2: '2', '1': 1, '2': 3\}
      D['1'] = 2
      print(D[D[D[str(D[1])]])
      What is the output/error in the following program?
7.
      D = \{1 : \{'A' : \{1 : "A"\}, 2 : "B"\}, 3 : "C", 'B' : "D", "D" : 'E'\}
      print(D[D[D[1][2]]], end = " ")
      print(D[D[1]["A"][2]])
      What is the output/error in the following program?
8.
      D = dict()
      for i in range (3):
         for i in range(2):
           D[i] = j
      print(D)
9.
      What is the output/error in the following program?
      x = ['ab', 'cd']
      for i in x:
      x.append(i.upper())
      print(x)
      What is the output/error in the following program?
10.
      i = 1
      while True:
        if i\%3 == 0:
           break
        print(i)
      i + = 1
```

	B. TECH FIRST YEAR						
<b>Course Code</b>		ode	AASL0151	LTP	Credit		
Cou	<b>Course Title</b>		<b>Professional Communication Lab</b>	0 0 2	1		
		-	Suggested list of Experiment		-		
Sr.	Nam	e of I	Experiment				
No.							
1	Exten	npore s	peech& Jam Sessions (4 hrs)				
2	Group	Discu	assion (4 hrs)				
3	Preser	ntation	s (Individual and group) (4 hrs)				
4	Listen	ing Pr	actice (2 hrs)				
5	News/	/ Book	Review (Presentation based) (4 hrs)				
Lab	Cour	rse O	utcome:				
At th	e end o	f the co	ourse students will be able to -				
CC	D 1	Learn	to use English language for communicating ideas.				
CC	0.2	Develo	op interpersonal skills and leadership abilities.				
CC	0.3	Practic	ee their public speaking skills and gain confidence in	ı it.			
CC	0.4	Realiz	e the importance of analytical listening during comr	nunication.			
CC	0.5	Apply	critical thinking skills in interpreting texts and disco	ourses.			

		B. TECH FIRST YEAR		
Course Cod	de	AME0152 LTP	Credit	
Course Titl		Engineering Graphics & Solid Modelling 0 0 3	1.5	
Course obje				
		arize the students with the concepts of Engineering Graphics and provide		
ι	understan	ding of the drafting, principles, instruments, standards, conventions of scales, curves etc.		
2 5	To impar	t knowledge about projections of point, lines and planes.		
3	To make	the students able tounderstandorthographic projections of simple solids as	nd	
t	their secti	ons and development of curves for lateral surfaces		
4 7	To make	them capable to prepare engineering drawing using CAD software.		
5	To make	them capable to prepare engineering drawing using CREO software.		
Pre-requisi	tes: Kno	wledge of basic geometry.		
		Course Contents / Syllabus		
UNIT-I			6 hours	
Introduction to	o engine	ering graphics, Convention for Lines and their uses, Symbols for different	materials	
	_	hods of dimensioning, Scales, Cycloidal curves and involutes. (1 Sheet)		
UNIT-II			6 hours	
Projection of p	points, lir	nes and planes. (1 Sheet)		
UNIT-III		Projection of solids and Sections of solids and	6 hours	
		Development of surfaces		
Orthographic surfaces of reg		ns of regular solids. Projection of section of regular solids. Development	of lateral	
UNIT-IV			9 hours	
		ter Aided Drawing: Drawing practice using various commands (Array, blo		
fillet, chamfer	r, hatch e	etc.), Absolute coordinate systems, Polar coordinate systems and relative c	oordinate	
systems, Draw	ving prac	tice using dimensioning, Drawing of 2D planes; circle, polygons, ellipse etc.	, Drawing	
practice using	g 3D prin	nitives; Drawing of cone Prism, pyramid etc.; Create solids using extrude	e, revolve	
commands, W	orking d	rawings of various mechanical systems. (4 Sheets)		
UNIT-V		Introduction to CREO	9 hours	
Introduction t	o CREO	Parametric, features of CREO, concepts- modeling, parametric, associativ	e, feature	
based, sketch	entities-	inference lines, center lines, circle, arc, ellipse, rectangle, slots, polygon, e	tc, sketch	
tools- fillet, ch	namfer, o	ffset, trim, extend, split, mirror, move, copy, rotate, scale, stretch etc. dimens	sioning (4	
Sheets)				
Course out	come:	After completion of this course students will be able to		
CO 1		Apply the basic principles of engineering graphics to draw various K	1, K <sub>2</sub>	
		l rial. P: Practical. CT: Class Test. TA: Teacher Assessment. PS: Practical Sessional. TE	. Th	

	types of Scales, Cycloidal and involutes curves.			
CO 2	CO 2 Draw and develop the projections of points lines and planes.			
CO 3	CO 3 Draw orthographic projection of solids and their sections and draw the lateral surfaces.			
CO 4	CO 4 Apply CAD software to draw 2D and 3D drawing.			
CO 5	Apply CREO software to draw 2D and 3D drawing.	$K_2, K_3$		

#### **Text books**

A Textbook of Engineering Drawing- Dr R.K. Dhawan, S.Chand Publication, Revised edition-2015

Engineering Graphics and Design- P.S. Gill, Katson books, Revised edition-2018

#### **Reference Books**

- (1) **Engineering Drawing** N.D. Bhatt & V.M. Panchal, 48thedition, 2005- Charotar Publishing House, Gujarat.
- (2) **Computer Aided Engineering Drawing** S. Trymbaka Murthy, I.K. International Publishing House Pvt. Ltd., New Delhi, 3<sup>rd</sup>revised edition-2006

#### Video links

Unit 1

https://www.youtube.com/watch?v=uojN7SOHPBw

https://youtu.be/w2-a EzO4-Q

https://www.youtube.com/watch?v=n9iQcttWHAo

#### Unit 2

 $\underline{https://www.youtube.com/watch?v=fK4h5gM73w8\&list=PLIhUrsYr8yHxEk\_Jv8yOatnDcr6KYK3j}$ 

https://www.youtube.com/watch?v=FtugLo9DMw8&list=PLIhUrsYr8yHz\_FkG5tGWXaNbIxVcibQvVhttps://www.youtube.com/watch?v=AoNIOxnxDO0&list=PLIhUrsYr8yHx7TVB51jN3HZVyW3R6RiBg

#### Unit 3

 $\underline{https://www.youtube.com/watch?v=YV4RZNQ2yB8\&list=PLIhUrsYr8yHxARPzEFz1nXgt8j6xF\_tEm}$ 

https://www.youtube.com/watch?

v=vlYAGkWmiW8&list=PLIhUrsYr8yHwdB96ft6c0Uwc4SDCLuG1v&index=5

https://www.youtube.com/watch?

v=Vo9LC9d7FQA&list=PLIhUrsYr8yHxVky7bfrnbRcdXcHjT K83&index=1

youtube.com/watch?v=t9gepMkey0w&list=PLItCiRV7ABU4SUL7gYOSiwmMlN1t -gQl&index=2

#### Unit 4

https://www.youtube.com/watch?v=ifM0JQ6-Nus

https://www.youtube.com/watch?v=tHrfxigFQt8

https://www.youtube.com/watch?v=c1kGuiYEHh0

https://www.youtube.com/watch?v=UKpCFYWK7q4&t=14s

https://www.youtube.com/watch?v=R8Hd7DUZcF0
https://www.youtube.com/watch?v=rzXWDgfcxec
https://www.youtube.com/watch?v=QnN8A1mIUYY
https://www.youtube.com/watch?v=Gx3yy5lKumA
https://www.youtube.com/watch?v=tnylweRokkw

Unit 5
https://www.youtube.com/watch?v=sVWsUS\_7V6s
https://www.youtube.com/watch?v=KsMil9ND5E8
https://www.youtube.com/watch?v=GGxmUWBoqcg

## **B. TECH FIRST YEAR**

Course Co	de	AME015	2	L	ΤP	Credit			
Course Tit	tle	Engineer	ing Graphics & Solid Modelling	0	0 3	1.5			
			Suggested list of Experiment	'					
Sheet No.	Ex	periment	Name of Experiment						
	No	· ).	-						
1.	1		To draw plain scale and diagonal scale.						
2.	1		To draw projection of points, lines and planes.						
3.	1		To draw orthographic projection of regular solid	ls.					
	2		To draw section of regular solids.						
4.	1								
	2	To draw cycloidal or involute curve.							
5.	1 Initiating the Graphics Package; Setting the paper size, space; setting								
			the limits, units; use of snap and grid commands	in Auto	CAD				
	1		To create 2D view of a center pin with given dim	ensions	in Aut	oCAD.			
6.	2	To create 25 view of abase place with given annensions in Autoerts.							
	3		To create 2D view of a bush with given dimension	ns in Aเ	ıtoCAD				
_	1		To create 3D view of a washer in AutoCAD.						
7.	2		To create 3D view of a guide pin in AutoCAD.						
	3		To create 3D view of a lock nut in AutoCAD.						
8.	1		To create drawings of given machine component	s in Au	toCAD	•			
9.	1		To understand basic of CREO						
	2		To understand basic sketching in CREO						
10.	1		To understand basic par modelling in CREO	using d	lifferen	toptions			
		aiding constructions like extrude, hole, ribs, shell etc.							
11.	1		Introduction to CREO Parametric 'sketch feat	ures' (	revolve	sweep,			
			helical sweep, sweep blend etc.						
12.	1		Introduction to CREO Parametric 'edit features	s' (grou	ıp, cop	y, mirror			
			tool) and 'place features' (holes, shells and drafts	s).					

B. TECH FIRST YEAR							
<b>Course Code</b>	AAS0204	L	Т	Р	Credit		
<b>Course Title</b>	Mathematical Foundations -II	3	1	0	4		

**Course objective:** The objective of this course is to familiarize the engineering students with techniques of solving Ordinary Differential Equations, Partial Differential Equation, Laplace Transform and Function of complex variable and its application in real world. It aims to equip the students with adequate knowledge of mathematics that will enable them in formulating problems and solving problems analytically.

**Pre-requisites:**Knowledge of Engineering Mathematics –I and Mathematics upto 12<sup>th</sup> standard.

## **Course Contents / Syllabus**

## **UNIT-I** Multivariable Calculus

8 hours

Multiple integration: Double integral, Triple integral, Change of order of integration, Change of variables, Application: Areas and volume, Improper integrals, Beta & Gama function and their properties, Dirichlet's integral and its applications.

## **UNIT-II** Ordinary Differential Equation of Higher Order

10 hours

Linear differential equations of nth order with constant coefficients, Complementary function and Particular integral, Simultaneous linear differential equations, Solution of second order differential equations by changing dependent & independent variables, Method of variation of parameters, Application of ordinary differential equation.

# **UNIT-III** Partial Differential Equation

8 hours

Solution of first order Lagrange's linear partial differential equations, Second order linear partial differential equations with constant coefficients(homogeneous and non-homogeneous), classification of second order partial differential equations.

## **UNIT-IV** Laplace Transform

8 hours

Laplace transform, Existence theorem, Laplace transforms of derivatives and integrals, Initial and final value theorems, Unit step function, Dirac- delta function, Laplace transform of periodic function, Inverse Laplace transform, Convolution theorem, Application to solve simple linear and simultaneous differential equations.

#### UNIT-V Aptitude-II

8 hours

Ratio, Proportion & Partnership, Problem of ages, Allegation & Mixture, Direction, Blood relation, Simple & Compound interest

#### **Course outcome:**

CO 1	Apply multiple integral to find area and volume.	K <sub>3</sub>
CO 2	Apply the concept of differentiation to solve differential equations.	K <sub>3</sub>

CO 3	Illustrate the solution of partial differential equation of second order.	$K_2$
CO 4	Apply the Laplace transform to solve ordinary differential equations	K <sub>3</sub>
CO 5	Solve the problems of Proportion & Partnership, Problem of ages,	K <sub>3</sub>
	Allegation & Mixture, Direction, Blood relation, Simple & Compound	
	interest	

#### **Text books**

- (1) B. V. Ramana, Higher Engineering Mathematics, Tata McGraw-Hill Publishing Company Ltd..
- (2) B. S. Grewal, Higher Engineering Mathematics, Khanna Publisher.

#### **Reference Books**

- 1. E. Kreyszig, Advance Engineering Mathematics, John Wiley & Sons.
- 2. Peter V. O'Neil, Advance Engineering Mathematics, Thomson (Cengage) Learning.
- 3. Maurice D. Weir, Joel Hass, Frank R.Giordano, Thomas, Calculus, Eleventh Edition, Pearson.
- 4. G.B Thomas, R L Finney, Calculus and Analytical Geometry, Ninth Edition Pearson.
- 5. James Ward Brown and Ruel V Churchill, Fourier Series and Boundary Value Problems, 8th Edition-Tata McGraw-Hill
- 6. D. Poole, Linear Algebra: A Modern Introduction, 2nd Edition, Brooks/Cole.
- 7. Veerarajan T., Engineering Mathematics for first year, Tata McGraw-Hill, New Delhi.
- 8. Charles E Roberts Jr, Ordinary Diffrential Equations, Application, Model and Computing, CRC Press T&F Group.
- 9. Ray Wylie C and Louis C Barret, Advanced Engineering Mathematics, 6th Edition, Tata McGraw-Hill.
- 10. P. Sivaramakrishna Das and C. Vijayakumari, Engineering Mathematics, 1st Edition, Pearson India Education Services Pvt. Ltd.
- 11. Advanced Engineering Mathematics By Chandrika Prasad, Reena Garg Khanna Publishing House, Delhi.
- 12. Quantitative Aptitude by R.S. Aggrawal.

### Link:

Unit 1	
	https://www.youtube.com/watch?v=3BbrC9JcjOU
	https://www.youtube.com/watch?v=-DduB46CoZY
	https://www.youtube.com/watch?v=VvKAuFBJLs0
	https://www.youtube.com/watch?v=4rc3w1sGoNU
	https://www.youtube.com/watch?v=X6kp2o3mGtA&t=1003s
	https://www.youtube.com/watch?v=wtY5fx6VMGQ&t=1151s
	https://www.youtube.com/watch?v=-I3HUeHi1Ys&t=1933s
	https://www.youtube.com/watch?v=kfv9h3c46CI
	https://www.youtube.com/watch?v=9 m36W3cK74
	https://www.youtube.com/watch?v=HQM7XMd5QQo

Unit 2	https://www.youtube.com/watch?v=Ql42qcOLKfo&t=7s https://www.youtube.com/watch?v=qlyx1kFTqT8 https://www.youtube.com/watch?v=n_3ZmnVnrc4
	https://www.youtube.com/watch?v=19Vt7ds8Lvw
Unit 3	https://youtu.be/NmRQ3sjp8Eo
	https://youtu.be/gG_bDhPibQo
Unit 4	https://youtu.be/nmp-5tSp-UY
	https://youtu.be/6ANT4eD6fII
	https://youtu.be/c9NibpoQjDk
	https://www.youtube.com/playlist?list=PLNOGIXC4kCBT8G5pWCrH71hmwaAvwsBY3
Unit 5	https://www.GovernmentAdda.com

		B.TECH FIRST YEAR				
Course (	Code	AAS0201A	L	T	P	Credit
Course 7	Title	Engineering Physics	3	1	0	4
Course of	bject	ive:				
1	1	rovide the knowledge of Relativistic Mechanics and their use cations.	es to er	gin	eerin	g
2	_	rovide the knowledge of Quantum Mechanics and to explore poteering utilization.	ossible			
3	То рі	ovide the knowledge of interference and diffraction.				
4	_	rovide the knowledge of the phenomenon of semiconductors are erring applications.	nd its us	ses t	0	
5	То рі	ovide the basic knowledge of Optical Fiber and Laser which is	necess	ary	to	
	under	rstand the working of modern engineering tools and techniques	S.			
Pre-requestion basic law		: Newton's laws of motions, scalar and vectors, elect ptics.	ricity	and	ma	gnetisn
		Course Contents / Syllabus				
UNIT-I	1	Relativistic Mechanics		8 I	10U	rs
Frame of	refere	nce, Inertial & non-inertial frames, Galilean transformat	ions, N	lich	elsoı	n Morle
_		ulates of special theory of relativity, Lorentz transformations,	_			
	-	addition theorem, Variation of mass with velocity, Einstein	n's mas	s er	nergy	relatio
		on between energy and momentum, Massless particle.				
		g applications(qualitative): Global positioning system (GPS), A	Applicat	ion	to Sa	atellites.
UNIT-II	(	Quantum Mechanics				8 hou
		ave-particle duality, de Broglie matter waves, Phase and group				_
uncertainty	princi	ple and its applications, Wave function characteristics and sign	nificanc	e, T	ime-	-
dependent	and tir	ne- independent Schrödinger's wave equations, Particle in one	-dimens	sion	al rig	gid box,
Theory of	Quantı	um excitation of the Higgs field (Higgs Boson or GOD particle	)(qualit	ativ	e).	
<b>UNIT-II</b>	I	Wave Optics			1	10 hou
Coherent s	ources	, Interference in uniform and wedge shaped thin films, Neces	sity of	exte	ende	d source
Newton's	Rings a	and its applications, Fraunhofer diffraction at single slit and at c	louble s	lit, a	absei	nt spectr
Diffraction	ı gratiı	ng, grating spectra, Rayleigh's criterion of resolution, Resolution	olving	pow	er o	f gratin
Optical filt	ters.					
UNIT-IV	7 5	Semiconductor Physics and Information Storage				6 hour
(a) Introdu	ction to	o the concept of electrical conductivity, conductivity of conduc	ctors an	d se	mico	
` '		pability distribution function, Position of Fermi level in intri				
	-	nductors, variation of Fermi level with temperature (qualitat				
extrinsic s	enncor	iductors, variation of refini level with temperature (quantat	ive), r	1010	VOIT	are erre
		r cell on the basis of band diagrams and Applications.	ive), F	1010	VOIL	are errec

(b) Basics of magnetic, and semiconductor memories

# UNIT-V Fiber Optics & Laser 8 hours

Fiber Optics: Introduction to fiber optics, Acceptance angle, Numerical aperture, Normalized frequency, Classification of fiber, Attenuation and Dispersion in optical fibers.

Laser: Absorption of radiation, Spontaneous and stimulated emission of radiation, Einstein's coefficients, Population inversion, Ruby Laser, He-Ne Laser.

Recent applications of optical fibers and Laser (Qualitative): Laser-guided UAV (Drone).

# Course outcome: After completion of this course students will be able to:

CO 1	Solve the relativistic mechanics problems	K1,K2,K3
CO 2	Apply the concept of quantum mechanics	K1,K2,K3
CO 3	Apply the laws of optics and their application in various processes	K1,K2,K3
CO 4	Define the laws of semiconductors.	K1,K2
CO 5	Explain the working of modern engineering tools and techniques of optical	K1,K2
	fiber and laser.	

## **Text books**

- 1. A. Beiser, Concepts of Modern Physics (McGraw Hill)
- 2. Brijlal&Subramanian,Optics (S. Chand)
- 3. Neeraj Mehta, Applied Physics for Engineers (PHI Learning, New)

## **Reference Books**

- 1. Robert Resnick, Introduction to Special Theory of Relativity (Wiley)
- 2. Katiyar and Pandey, Engineering Physics: Theory and Practical (Wiley India)
- 3. H. K. Malik and A. K. Singh, Engineering Physics- (McGrawHill)
- 4. J.W. Jewett , Jr. and R. A. Serway , Physics for Scientists and Engineers with Modern Physics,7th Edn. (CENGAGE Learning)
- 5. C. Kittel, Solid State Physics,7th Edn. (Wiley Eastern)
- 6. V. Raghavan, Materials Science and Engineering (Prentice Hall, India)
- 7. S.O. Pillai, Solid State Physics,5th Edn (New Age International)
- 8. R. Booker and E. Boysen, Nanotechnology (Wiley Publ.)
- 9. K.Rajagopal, Engineering Physics, 2nd Edn. (PHI Learning)
- 10. G. Aruldhas, Engineering Physics (PHI Learning)
- 11. S.D. Jain and G.S. Sahasrabudhe, Engineering Physics (Universities Press)
- 12. L. F. Bates, Modern Magnetism, (Cambridge Univ. Press)
- 13. F.T.S.Yu, X.-Y.Yang, Introduction to Optical Engineering (Cambridge Univ. Press)
- 14. G.Keiser, Optical Communications Essentials (Tata McGrawHill)

B. TECH FIRST YEAR							
<b>Course Code</b>	ACSE0203	LTP	Credits				
<b>Course Title</b>	Design Thinking I	3 1 0	4				
Course Objectives:							

The objective of this course is to familiarize students with design thinking process as a tool for breakthrough innovation. It aims to equip students with design thinking skills and ignite the minds to create innovative ideas, develop solutions for real-time problems.

**Pre-requisites:** None

## **Course Contents / Syllabus**

# UNIT-I Introduction 8 HOURS

Introduction to design thinking, traditional problem solving versus design thinking, history of design thinking, wicked problems. Innovation and creativity, the role of innovation and creativity in organizations, creativity in teams and their environments, design mindset. Introduction to elements and principles of design, 13 Musical Notes for Design Mindset, Examples of Great Design, Design Approaches across the world

8 HOURS

# UNIT-II Ethical Values and Empathy

Understanding humans as a combination of I (self) and body, basic physical needs up to actualization, prosperity, the gap between desires and actualization. Understanding culture in family, society, institution, startup, socialization process. Ethical behavior: effects on self, society, understanding core values and feelings, negative sentiments and how to overcome them, definite human conduct: universal human goal, developing human consciousness in values, policy, and character. Understand stakeholders, techniques to empathize, identify key user problems. Empathy tools- Interviews, empathy maps, emotional mapping, immersion and observations, customer journey maps, and brainstorming, Classifying insights after Observations, Classifying Stakeholders, Do's &Don'ts for Brainstorming, Individual activity- 'Moccasin walk'

# UNIT-III Problem Statement and Ideation 10 HOURS

Defining the problem statement, creating personas, Point of View (POV) statements. Research-identifying drivers, information gathering, target groups, samples, and feedbacks. Idea Generation-basic design directions, Themes of Thinking, inspirations and references, brainstorming, inclusion, sketching and presenting ideas, idea evaluation, double diamond approach, analyze – four W's, 5 why's, "How Might We",Defining the problem using Ice-Cream Sticks, Metaphor & Random Association Technique, Mind-Map,ideation activity games - six thinking hats, million-dollar idea, introduction to visual collaboration and brainstorming tools - Mural, JamBoard.

# UNIT-IV Critical Thinking 6 HOURS

Fundamental concepts of critical thinking, the difference between critical and ordinary thinking, characteristics of critical thinkers, critical thinking skills- linking ideas, structuring arguments, recognizing incongruences, five pillars of critical thinking, argumentation versus rhetoric, cognitive

bias, tribalism, and politics. Case study on applying critical thinking on different scenarios.

## **UNIT-V** Logic and Argumentation

8 HOURS

The argument, claim, and statement, identifying premises and conclusion, truth and logic conditions, valid/invalid arguments, strong/weak arguments, deductive argument, argument diagrams, logical reasoning, scientific reasoning, logical fallacies, propositional logic, probability, and judgment, obstacles to critical thinking. Group activity/role plays on evaluating arguments

## Course outcome: After completion of this course, students will be able to

CO 1	Develop a strong understanding of the design process and apply it in a variety of business settings	K2,K3
CO 2	Analyze self, culture, teamwork to work in a multidisciplinary environment and exhibit empathetic behavior	K3
CO 3	Formulate specific problem statements of real time issues and generate innovative ideasusing design tools	K3,K6
CO 4	Apply critical thinking skills in order to arrive at the root cause from a set of likely causes	K3
CO 5	Demonstrate an enhanced ability to apply design thinking skills for evaluation of claims and arguments	K3,K4

### **Textbooks**

- 1. Arun Jain, UnMukt: Science & Art of Design Thinking, 2020, Polaris
- 2. Jeanne Liedta, Andrew King and Kevin Benett, Solving Problems with Design Thinking Ten Stories of What Works, 2013, Columbia Business School Publishing
- 3. RR Gaur, R Sangal, G P Bagaria, A Foundation Course in Human Values and Professional Ethics, First Edition, 2009, Excel Books: New Delhi

#### Reference Books

- 1. Vijay Kumar, 101 Design Methods: A Structured Approach for Driving Innovation in Your Organization, 2013, John Wiley and Sons Inc, New Jersey
- 2. BP Banerjee, Foundations of Ethics and Management, 2005, Excel Books
- 3. Gavin Ambrose and Paul Harris, Basics Design 08: Design Thinking, 2010, AVA Publishing SA
- 4. Roger L. Martin, Design of Business: Why Design Thinking is the Next Competitive Advantage, 2009, Harvard Business Press, Boston MA

#### NPTEL/ YouTube/ Web Link

#### Unit I

https://nptel.ac.in/courses/110/106/110106124/

https://nptel.ac.in/courses/109/104/109104109/

https://designthinking.ideo.com/

https://blog.hypeinnovation.com/an-introduction-to-design-thinking-for-innovation-managers

https://www.creativityatwork.com/design-thinking-strategy-for-innovation/

https://www.youtube.com/watch?v=GFffb2H-gK0

#### Unit II

https://aktu.ac.in/hvpe/

http://aktu.uhv.org.in/

https://nptel.ac.in/courses/110/106/110106124/

https://swayam.gov.in/nd1 noc19 mg60/preview

Unit III

https://nptel.ac.in/courses/110/106/110106124/

https://swayam.gov.in/nd1 noc19 mg60/preview

https://www.udemy.com/course/design-thinking-for-beginners/

https://www.designthinking-methods.com/en/

https://www.interaction-design.org/literature/article/personas-why-and-how-you-should-use-them

Unit IV

https://www.forbes.com/sites/sap/2016/08/25/innovation-with-design-thinking-demands-critical-

thinking/#340511486908

https://www.criticalthinking.org/pages/defining-critical-thinking/766

Unit V

https://www.udemy.com/course/critical-thinker-academy/

https://swayam.gov.in/nd2\_aic19\_ma06/preview

# B. TECH FIRST YEAR

0 0:	A COTTORNA	_						
<b>Course Code</b>		L	T	P	Credit			
Course Title   Problem solving using Advanced Python   3 1 0				0	4			
Course objec	tive: The objective of the course is to make its s	stuc	lent	s abl	le			
1	To learn the Object Oriented Concepts in Python							
2	To learn the concept of reusability through inheritance	e an	ıd po	olymo	orphism			
3	To impart the knowledge of functional programming							
4	To learn the concepts of designing graphical user inte	rfac	es					
5	To explore the knowledge of standard Python librarie	S						
<b>Pre-requisite</b>	<b>s:</b> Students are expected to have basic knowledge of p	rog	ramı	ming	concepts			
of python progra	nmming.							
	Course Contents / Syllabus							
UNIT-I	Classes and Objects			8	hours			
Introduction: P	ython Classes and objects, User-Defined Classes,	En	caps	sulation	on, Data			
	Variables and Instance Variables, Instance methods,							
_	actor in python, parametrized constructor, Magic Meth							
	Instances as Return Values, namespaces		•	•				
UNIT-II	<b>Object Oriented Concepts</b>				8 hours			
Introduction to		Inv	okin	J 1				
Introduction to the Specialization, Inheritance, Types of inheritance, Invoking the Parent Class's Method Method overriding abstract class MRO and super ( ). Polymorphism								
Class's Method,								
	Method overriding, abstract class, MRO and super (), ntrospecting types, Introspecting objects, Introspec	Poly	ymo	rphis	m			
	Method overriding, abstract class, MRO and super (), ntrospecting types, Introspecting objects, Introspect tools	Poly	ymo	rphis	m			
Introspection: I	Method overriding, abstract class, MRO and super (), ntrospecting types, Introspecting objects, Introspecting	Poly	ymo	rphis opes,	m inspect			
Introspection: I modules, introsp	Method overriding, abstract class, MRO and super (), ntrospecting types, Introspecting objects, Introspect tools	Poly ting	ymo sco	rphis opes,	m inspect <b>8 hours</b>			
Introspection: I modules, introsp UNIT-III Map, filter, Redu Co-routines, iter	Method overriding, abstract class, MRO and super (), ntrospecting types, Introspecting objects, Introspection cect tools  Functional Programming  uce, Comprehensions, Immutability, Closures and Decorators, Declarative programming	Poly ting	ymo sco	rphis opes, gene	m inspect 8 hours erators,			
Introspection: I modules, introsp UNIT-III Map, filter, Redu Co-routines, iter UNIT-IV	Method overriding, abstract class, MRO and super (), ntrospecting types, Introspecting objects, Introspectoect tools  Functional Programming  uce, Comprehensions, Immutability, Closures and Decorators, Declarative programming  GUI Programming	Poly ting orat	ymo sco	gene	m inspect 8 hours erators, 8 hours			
Introspection: I modules, introsp UNIT-III  Map, filter, Redu Co-routines, iter UNIT-IV  Ipywidgets Pack	Method overriding, abstract class, MRO and super (), ntrospecting types, Introspecting objects, Introspection objects, Comprehensions, Immutability, Closures and Decorators, Declarative programming  GUI Programming  age, Numeric Widgets, Boolean Widgets, Selection Widges, Selection Widges, Selection Widges, Introspecting objects, Introspectin	Poly ting orat	ors,	gene	m inspect 8 hours erators, 8 hours Widgets,			
Introspection: I modules, introspection: I modules, introspection: UNIT-III  Map, filter, Redu Co-routines, iter UNIT-IV  Ipywidgets Pack Date Picker, Cole	Method overriding, abstract class, MRO and super (), ntrospecting types, Introspecting objects, Introspectoect tools  Functional Programming  uce, Comprehensions, Immutability, Closures and Decorators, Declarative programming  GUI Programming	Poly ting orat	ors,	gene	m inspect 8 hours erators, 8 hours Widgets,			
Introspection: I modules, introspection: UNIT-III  Map, filter, Redu Co-routines, iter  UNIT-IV  Ipywidgets Pack Date Picker, Colocanvas.	Method overriding, abstract class, MRO and super ( ), ntrospecting types, Introspecting objects, Introspection objects of the control of the	Poly ting orat	ors,	gene	m inspect 8 hours erators, 8 hours Widgets, utton,			
Introspection: I modules, introspection: I modules, introspection: UNIT-III  Map, filter, Redu Co-routines, iter  UNIT-IV  Ipywidgets Pack Date Picker, Cole canvas.  UNIT-V	Method overriding, abstract class, MRO and super (), ntrospecting types, Introspecting objects, Introspectoct tools  Functional Programming  Ice, Comprehensions, Immutability, Closures and Decerators, Declarative programming  GUI Programming  age, Numeric Widgets, Boolean Widgets, Selection Widger Picker, Container Widgets, Creating a GUI Application  Libraries in Python	Polyting orat	ymo scc cors, tts, S	gene	m inspect 8 hours erators, 8 hours Widgets, utton, 8 hours			
Introspection: I modules, introspection: I modules, introspection: UNIT-III  Map, filter, Redu Co-routines, iter UNIT-IV  Ipywidgets Pack Date Picker, Colocanvas.  UNIT-V  NumPy: Basic	Method overriding, abstract class, MRO and super ( ), ntrospecting types, Introspecting objects, Introspection objects objects tools  Functional Programming  uce, Comprehensions, Immutability, Closures and Decorators, Declarative programming  GUI Programming  age, Numeric Widgets, Boolean Widgets, Selection Widger, Container Widgets, Creating a GUI Application  Libraries in Python  Operation, Indexing, slicing and Iterating, multidiment	Polyting orat dgee	ymo scors, cors, ts, S	gene	m inspect 8 hours erators, 8 hours Widgets, utton, 8 hours s, NumPy			
Introspection: I modules, introspection: I modules, introspection: UNIT-III  Map, filter, Redu Co-routines, iter  UNIT-IV  Ipywidgets Pack Date Picker, Colocanvas.  UNIT-V  NumPy: Basic of Data types, Read	Method overriding, abstract class, MRO and super (), ntrospecting types, Introspecting objects, Introspectoct tools  Functional Programming  Ince, Comprehensions, Immutability, Closures and Decembers, Declarative programming  GUI Programming  age, Numeric Widgets, Boolean Widgets, Selection Widger Picker, Container Widgets, Creating a GUI Application  Libraries in Python  Operation, Indexing, slicing and Iterating, multidiment ding and writing data on Files, Pandas: Series and Data	Polyting  orat  on, T  asion	ymo scors, cors, Sintantal	gene gene ger, be arrays nes, (	m inspect 8 hours erators, 8 hours Widgets, utton, 8 hours 5, NumPy Grouping			
Introspection: I modules, introspection: I modules, introspection: UNIT-III  Map, filter, Reductor-routines, iter UNIT-IV  Ipywidgets Pack Date Picker, Colecanvas.  UNIT-V  NumPy: Basic of Data types, Read aggregation, Medical modules.	Method overriding, abstract class, MRO and super (), ntrospecting types, Introspecting objects, Introspecting objects object tools  Functional Programming  uce, Comprehensions, Immutability, Closures and Decembers, Declarative programming  GUI Programming  age, Numeric Widgets, Boolean Widgets, Selection Widger, Container Widgets, Creating a GUI Application  Libraries in Python  Operation, Indexing, slicing and Iterating, multidiment ding and writing data on Files, Pandas: Series and Datage Data Frames, Generate summary tables, Group datages.	Polyting  orat  dgei	ymo scors, ts, S kint	gene gene gene gene gene gene gene gene	m inspect 8 hours erators, 8 hours Widgets, utton, 8 hours s, NumPy Grouping, al pieces,			
Introspection: I modules, introspection: I modules, introspection: UNIT-III  Map, filter, Redu Co-routines, iter  UNIT-IV  Ipywidgets Pack Date Picker, Colocanvas.  UNIT-V  NumPy: Basic of aggregation, Meanipulation of	Method overriding, abstract class, MRO and super (), ntrospecting types, Introspecting objects, Introspecticect tools  Functional Programming  Ice, Comprehensions, Immutability, Closures and Decembers, Declarative programming  GUI Programming  age, Numeric Widgets, Boolean Widgets, Selection Widger Picker, Container Widgets, Creating a GUI Application  Libraries in Python  Operation, Indexing, slicing and Iterating, multidiment ding and writing data on Files, Pandas: Series and Date of data. SciPy: Introduction to SciPy, Create function	Polytting orat orat dgeen, T asion asion asion asion asion asion asion asion asion	ymo scors, cors, kint nal a	gene gene ger, but arrays nes, Clogicalles of the control of the c	m inspect 8 hours erators, 8 hours Widgets, utton, 8 hours s, NumPy Grouping, al pieces, of SciPy.			
Introspection: I modules, introspection: I modules, introspection: UNIT-III  Map, filter, Reductor-routines, iter  UNIT-IV  Ipywidgets Pack Date Picker, Colecanvas.  UNIT-V  NumPy: Basic of Data types, Read aggregation, Medianipulation of Matplotlib: Sca	Method overriding, abstract class, MRO and super (), introspecting types, Introspecting objects, Introspecting object tools  Functional Programming  Ince, Comprehensions, Immutability, Closures and Decorators, Declarative programming  GUI Programming  age, Numeric Widgets, Boolean Widgets, Selection Widger, Container Widgets, Creating a GUI Application of Picker, Container Widgets, Creating and Iterating, multidiment ding and writing data on Files, Pandas: Series and Date of data. SciPy: Introduction to SciPy, Create function of the plot, Bar charts, histogram, Stack charts, Legend to the plot, Bar charts, histogram, Stack charts, Legend to the plot, Bar charts, histogram, Stack charts, Legend to the plot, Bar charts, histogram, Stack charts, Legend to the plot, Bar charts, histogram, Stack charts, Legend to the plot, Bar charts, histogram, Stack charts, Legend to the plot, Bar charts, histogram, Stack charts, Legend to the plot, Bar charts, histogram, Stack charts, Legend to the plot, Bar charts, histogram, Stack charts, Legend to the plot, Bar charts, histogram, Stack charts, Legend to the plot, Bar charts, histogram, Stack charts, Legend to the plot, Bar charts, histogram, Stack charts, Legend to the plot, Bar charts, Bar c	Polyting  orat  dget  sion, T  sion  asion  itle	ymo scors, ts, S kint anal a Fram nto	gene gene gene gene gene gene gene gene	m inspect 8 hours erators, 8 hours Widgets, utton, 8 hours s, NumPy Grouping, al pieces, of SciPy. gures and			
Introspection: I modules, introspection: I modules, introspection: UNIT-III  Map, filter, Reductor-routines, iter  UNIT-IV  Ipywidgets Pack Date Picker, Colocanvas.  UNIT-V  NumPy: Basic of the module of the modu	Method overriding, abstract class, MRO and super (), introspecting types, Introspecting objects, Introspectic pect tools  Functional Programming  Ince, Comprehensions, Immutability, Closures and Decembers, Declarative programming  GUI Programming  age, Numeric Widgets, Boolean Widgets, Selection Widger Picker, Container Widgets, Creating a GUI Application  Libraries in Python  Operation, Indexing, slicing and Iterating, multidiment ding and writing data on Files, Pandas: Series and Date of data. SciPy: Introduction to SciPy, Create function the plot, Bar charts, histogram, Stack charts, Legend to g function in pandas, Labelling and arranging figures,	Polytting orat orat orat asion, T asion uta i tta i n, n ittle	ymo scors, cors, sts, S kint mal a Fram nodu Styl	gene gene gene gene gene gene gene gene	m inspect 8 hours erators, 8 hours Widgets, utton, 8 hours s, NumPy Grouping, al pieces, of SciPy. gures and			
Introspection: I modules, introspection: I modules, introspection: UNIT-III  Map, filter, Reductor-routines, iter  UNIT-IV  Ipywidgets Pack Date Picker, Colecanvas.  UNIT-V  NumPy: Basic of the module of the modu	Method overriding, abstract class, MRO and super (), introspecting types, Introspecting objects, Introspection objects objects object tools  Functional Programming  Ince, Comprehensions, Immutability, Closures and Decorators, Declarative programming  GUI Programming  age, Numeric Widgets, Boolean Widgets, Selection Widger Picker, Container Widgets, Creating a GUI Application of Picker, Container Widgets, Creating a GUI Application of Picker, Indexing, slicing and Iterating, multidiment of the programming objects, Creating and Iterating, multidiment of the programming objects, Creating objects, Introduction to SciPy, Create function of the programming objects, Creating objects, Creatin	Polyting orat orat orat orat sion ata i ata i an, n itle Sav n pl	ymo scors, scors, sts, S kint hal a Fran hodu Styl ye pl ot.	gene gene gene gene gene gene gene gene	m inspect 8 hours erators, 8 hours Widgets, utton, 8 hours s, NumPy Grouping, al pieces, of SciPy. gures and Seaborn:			
Introspection: I modules, introspection: I modules, introspection: UNIT-III  Map, filter, Reductor-routines, iter  UNIT-IV  Ipywidgets Pack Date Picker, Colecanvas.  UNIT-V  NumPy: Basic of the module of the modu	Method overriding, abstract class, MRO and super (), introspecting types, Introspecting objects, Introspectice tools  Functional Programming  Ince, Comprehensions, Immutability, Closures and Decembers, Declarative programming  GUI Programming  age, Numeric Widgets, Boolean Widgets, Selection Widgers, Container Widgets, Creating a GUI Application or Picker, Container Widgets, Creating a GUI Application of Picker, Indexing, slicing and Iterating, multidimental ding and writing data on Files, Pandas: Series and Date of data. SciPy: Introduction to SciPy, Create function that plot, Bar charts, histogram, Stack charts, Legend to get function in pandas, Labelling and arranging figures, color palettes, distribution plots, category plot, regression me:  At the end of course, the student will	Polyting orat orat orat orat sion ata i ata i an, n itle Sav n pl	ymo scors, scors, sts, S kint hal a Fran hodu Styl ye pl ot.	gene gene gene gene gene gene gene gene	m inspect 8 hours erators, 8 hours Widgets, utton, 8 hours s, NumPy Grouping, al pieces, of SciPy. gures and Seaborn:			
Introspection: I modules, introspection: I modules, introspection: UNIT-III  Map, filter, Reductor-routines, iter  UNIT-IV  Ipywidgets Pack Date Picker, Colecanvas.  UNIT-V  NumPy: Basic of the module of the modu	Method overriding, abstract class, MRO and super (), introspecting types, Introspecting objects, Introspection objects objects object tools  Functional Programming  Ince, Comprehensions, Immutability, Closures and Decorators, Declarative programming  GUI Programming  age, Numeric Widgets, Boolean Widgets, Selection Widger Picker, Container Widgets, Creating a GUI Application of Picker, Container Widgets, Creating a GUI Application of Picker, Indexing, slicing and Iterating, multidiment of the programming objects, Creating and Iterating, multidiment of the programming objects, Creating objects, Introduction to SciPy, Create function of the programming objects, Creating objects, Creatin	Polyting orat orat orat orat sion ata i ata i an, n itle Sav n pl	ymo scors, scors, sts, S kint hal a Fran hodu Styl ye pl ot.	gene gene gene gene gene gene gene gene	m inspect 8 hours erators, 8 hours Widgets, utton, 8 hours s, NumPy Grouping, al pieces, of SciPy, gures and Seaborn:			

CO 3	Implement functional programming in python	$K_2$
CO 4	Create GUI based Python application	K <sub>3</sub>
CO 5	Applythe concept of Python libraries to solve real world problems	K <sub>3</sub> , K <sub>6</sub>

#### **Text books**

- (1) Magnus Lie Hetland, "Beginning Python-From Novice to Professional"—Third Edition, Apress
- (2) Peter Morgan, Data Analysis from Scratch with Python, AI Sciences
- (3) Allen B. Downey, "Think Python: How to Think Like a Computer Scientist", 2nd edition, Updated for Python 3, Shroff/O'Reilly Publishers, 2016
- (4) Miguel Grinberg, Developing Web applications with python, OREILLY

#### **Reference Books**

- (1) Dusty Phillips, Python 3 Object-oriented Programming Second Edition, O'Reilly
- (2) Burkhard Meier, Python GUI Programming Cookbook Third, Packt
- (3) DOUG HELLMANN, THE PYTHON 3 STANDARD LIBRARY BY EXAMPLE, :Pyth 3 Stan Libr Exam 2 (Developer's Library) 1st Edition, Kindle Edition.
- (4) Kenneth A. Lambert, —Fundamentals of Python: First Programs, CENGAGE Learning, 2012.

#### E-books& E-Contents:

- (1) https://www.pdfdrive.com/a-python-book-beginning-python-advanced-python-and-python-exercises-e125280.html
- (2)<u>https://www.pdfdrive.com/a-python-book-beginning-python-advanced-python-and-python-e9236005.html</u>
- (3)https://www.pdfdrive.com/learn-python-in-one-day-and-learn-it-well-python-for-beginners-with-hands-on-project-the-only-book-you-need-to-start-coding-in-python-immediately-e183833259.html
- (4) <a href="https://www.pdfdrive.com/python-programming-python-programming-for-beginners-python-programming-for-intermediates-d180663309.html">https://www.pdfdrive.com/python-programming-python-programming-for-beginners-python-p
- (5) <a href="https://www.pdfdrive.com/python-programming-python-programming-for-beginners-python-programming-for-intermediates-d180663309.html">https://www.pdfdrive.com/python-programming-for-beginners-python-pyt
- (6) https://realpython.com/tutorials/advanced/

#### **Reference Links**

Unit 1-https://nptel.ac.in/courses/106/106/106106145/

Unit-2-https://www.python-course.eu/python3 inheritance.php

Unit -3 https://realpython.com/courses/functional-programming-python/

Unit-4: https://realpython.com/python-gui-tkinter/

Unit-5: https://nptel.ac.in/courses/106/107/106107220/

https://nptel.ac.in/courses/106/106/106106212/

https://nptel.ac.in/courses/106/105/106105152/

https://www.youtube.com/watch?v=98YeQpmQeH8

https://www.youtube.com/watch?v=u9x4750Gj U

https://www.youtube.com/watch?v=HFW7eA9wUxY

https://www.youtube.com/watch?v=byHcYRpMgI4

https://www.youtube.com/watch?v=9N6a-VLBa2I

https://www.youtube.com/watch?v=Ta1bAMOMFOI

https://www.youtube.com/watch?v=FsAPt\_9Bf3U

https://www.youtube.com/watch?v=LwPTfwlry1s

https://www.youtube.com/watch?v=YXPyB4XeYLA

https://www.youtube.com/watch?v=dVr7r7QgLrk&t=21s

Students may follow Links given below to get certification in course of Advanced python

Link for Certification in Python

https://swayam.gov.in/nd1 noc20 cs36/preview

https://swayam.gov.in/nd1 noc20 cs46/preview

B.TECH FIRST YEAR(Foreign Language)			
<b>Course Code</b>	AASL0202	LTP	Credit

<b>Course Title</b>	French	2 0 0	02
Course objec	tive:		
1	An introduction to French language and culture - Students will learn to understand and articulate in day to day, reallife situations.		
2	The course provides a foundation in the four basic skills LSRW (Listening, Speaking, Reading, and Writing) of language learning.		

## **Pre-requisite:**

• The student should be able to communicate in English.

# **Course Contents / Syllabus**

# UNIT-I Introduction to French 7 Hours

- > Basic greetings and introductions
- > Differences and similarities between English and French alphabets
- > Recognize and spell simple words and phrases in French
- > Commonly used nouns and adjectives

# UNIT-II Vocabulary Building 8 Hours

- > Introduce oneself and others
- > Identify, speak and understand the days of the week/ months/ seasons/colours
- > Speak and understand simple weather expressions
- > Understand, ask and answer about date of birth/ important dates and age
- ightharpoonup Identify, understand and write numbers from 1-60
- >> Use the masculine and feminine of regular nouns and adjectives (petit/ grand/blond/ rouge/ sympa)

# UNIT-III Everyday Common Simple Sentences 7 Hours

- > In the city/ naming places and buildings
- > Means of transport / basic directions
- ➤ Listen to, understand, and respond to everyday conversation
- > Respond to questions about ourselves and family members
- > Use the singular and plural of regular nouns (-s).

UNIT-IV	Reading	10 Hours

- > Food, drink, groceries and meal
- > Everyday life/ telling time
- ➤ Making appointments

CO 5

> Use definite and indefinite articles.

# **UNIT-V** Writing 8 Hours > Fill in a simple form (fiched'inscription/carte d'identité) > Describe pictures (Speak and Write) > Write a short text on oneself Course outcome At the end of the course students will be able to CO 1 Recognize the basic sounds, letters, numbers, words and phrases of French. CO<sub>2</sub> Develop basic French vocabulary Use simple phrases in real life conversations CO<sub>3</sub> CO 4 Read simple sentences

B.TECH FIRST YEAR (Foreign Language)						
<b>Course Code</b>	Course Code AASL0203 L T P Credit					
<b>Course Title</b>	Course Title German 2 0 0 02					

Write simple sentences and fill in a form

Course objecti	ve:	
1	An introduction to German language and culture. Students will learn to understand and articulate in day to day real-life situations.	
2	The course provides a foundation in the four basic skills LSRW (Listening, Speaking, Reading, and Writing) of language learning.	
Pre-requisites: The studen	t should be able to communicate in basic English.	
	Course Contents / Syllabus	
UNIT-I	Introduction to German	5 Hours
<ul> <li>Grammar:</li> <li>personal present pr</li></ul>	ronouns, tence,	
UNIT-II	Vocabulary building	6 Hours
<ul><li>hobbies,</li><li>numbers,</li></ul>	y building – the alphabet, months, seasons articles, singular and plural forms	
UNIT-III	<b>Everyday common simple sentences</b>	5 Hours
means of transpor Grammar: definit	g places and buildings, rt, basic directions e and indefinite articles; ad nicht; imperative	
UNIT-IV	Reading	7 Hours
Grammar: the acc Everyday life, tell Grammar: prepos Leisure acc	y / groceries and meals usative ing time, making appointments itions am, um, von. bis; modal verbs, possessive articles tivity, celebrations ble verbs, the accusative, past tense of to have and to be	
	XX7 */*	<b>7</b> 11
<b>UNIT-V</b>	Writing	7 Hours

Grammar: dative

A short text about oneself. Grammar: changing prepositions

**Professions** 

Grammar: perfect tense Clothes Health and the body Grammar: perfect tense and dative

Grammar: the imperative and modal verbs

#### **Course outcome:**

At the end of the course students will be able to

CO 1	Understand and be familiar with basic German and the culture	
CO 2	Recognise the foundational vocabulary	
CO 3	Use simple phrases in everyday conversations	
CO 4	Read simple sentences	
CO 5	Write simple sentences	
Text books		

- 1. NETZWERK Deutsch alsFremdsprache A1(Goyal, New Delhi, 2015)
- 2. Lagune 1
- 3. Schulz-Griesbach: Deutsch alsFremdsprache. Grundstufe in einem Band (for Grammar)

#### **Online Practice Material**

- 1. https://www.goethe.de/en/spr/kup/prf/prf/sd1/ueb.html
- 2. <a href="http://www.deutschkurse.passau.de/JM/images/stories/SKRIPTEN/a1\_skript\_gr.pdf">http://www.deutschkurse.passau.de/JM/images/stories/SKRIPTEN/a1\_skript\_gr.pdf</a>
- 4. https://www.schubert-verlag.de/aufgaben/arbeitsblaetter a1 z/a1 arbeitsblaetter index z.htm

B.TECH FIRST YEAR (Foreign Language)				
<b>Course Code</b>	AASL0204	L T P	Credit	
<b>Course Title</b>	Japanese	2 0 0	02	
<b>Course objective:</b>		-		
1	An introduction to Japanese language and culture. Students will learn to understand and articulate in day to day real-life situations.			
The course provides a foundation in the four basic skills LSRW (Listening, Speaking, Reading, and Writing) of language learning.				
<b>Pre-requisites:</b>		<u> </u>		

The student should be able to communicate in basic English.

The student should be keen to learn the language.

# **Course Contents** / Syllabus

UNIT-I Introduction to Japanese 8 Hours

Introduction to Japanese alphabet (Hirangana), phonetics and pronunciation.

- Introducing ourselves and others,
- Introduction to Japanese Language
- Types of Japanese scripts- HIRANGANA, KATAKANA,
- Basic pronunciation rules
- Time and numbers telling and asking the time, counting cardinal numbers,
- Grammar different types of verbs, nouns number & gender, pronouns, present and simple past tense.

# UNIT-II Vocabulary building

8 Hours

Use simple sentences to answer basic personal questions

- Expressing gratitude
- Invitations
- Talking about plans
- Holidays
- Hotels & restaurants
- Town & country

Word order – sentence, question, negative

## **UNIT-III**

## **Everyday common simple sentences**

8 Hours

- Customer and shopkeeper
- Making a request
- Home/ Relatives/ Fruits/ Vegetables/Animals Grammar- Singular vs. Plural Question formation

#### **UNIT-IV**

Reading

8 Hours

- Transportation
- Week /Month names
- Shopping

Basic Japanese grammar rules – particles:  $\mathcal{D}'$  (ka),  $\mathcal{U}$  (wa),  $\mathcal{D}$  (no),  $\mathcal{E}$  (to),  $\mathcal{E}$  (o),  $\mathcal{E}$  (ni),  $\mathcal{E}$  (mo),  $\mathcal{D}'$  (ga),  $\mathcal{D}'$  (ya).

8 Hours

Grammar- Present, Past, Future

# UNIT-V Writing

• Write short text on oneself

Grammar- Pronouns – subject, object, possessive, Modal verbs

#### **Course outcome:**

At the end of the course students will be able to

CO1	understand the basics of Japanese Language and its script.
CO2	recognise the foundational vocabulary.
CO3	use simple phrases in everyday conversations.
CO4	read simple sentences.
CO5	write simple sentences

#### **References:**

- <a href="https://www.youtube.com/watch?v=6p9Il">https://www.youtube.com/watch?v=6p9Il</a> <a href="j0zjc&ab">j0zjc&ab</a> channel=LearnJapanesewithJapanesePod101.com</a>
- https://books.google.co.in/books?
   id=4nHnMa4ZwMC&newbks=0&printsec=frontcover&dqminna+no+nihongo&hl=en&source=newbks\_fb&redi
   r\_esc=y#v=onepage&q=minna%20no%20nihongo&f=false

B. TECH FIRST YEAR					
Course	Course Code AAS0251A LTP Credit				
Course	Title	Engineering Physics Lab	0 0 2	1	
	Suggested list of Experiment				
Sr.	Sr. Name of Experiment				
No.	No. (Minimum Ten experiments should be performed)				

1	To determine the wavelength of monochromatic light by Newton's ring.			
2	To determine the focal length of two lenses by nodal slide and to verify the formula for the focal			
	length of combination of two lenses.			
3				
4	To determine the specific rotation of cane sugar solution using Polarimeter.			
	To determine the wavelength of spectral lines using plane transmission Grating.			
5	To determine the specific resistance of a given wire using Carey Foster's bridge.			
6	To study the variation of magnetic field along the axis of current carrying - Circular coil and then to estimate the radius of the coil.			
7	To verify Stefan's Law by electrical method.			
8	To Study the Hall effect and determine the Hall Coefficient, carrier density and mobility of a given			
	semiconductor material using hall effect setup.			
9	To determine the energy band gap of a given semiconductor material.			
10	To determine the coefficient of viscosity of a liquid.			
11	Calibration of a voltmeter using potentiometer.			
12	Calibration of a ammeter using potentiometer.			
13	To determine E.C.E. of copper using Tangent or Helmholtz galvanometer.			
14	To determine the magnetic susceptibility of a ferromagnetic salt (FeCl <sub>3</sub> ) by using Quincke's tube			
	method.			
15	To study the hysteresis curve and then to estimate the retentively and coercivity of a given			
	ferromagnetic material.			
16	To determine the angle of divergence of laser beam using He-Ne Laser.			
17	To determine the wavelength of laser using diffraction grating.			
18	To determine the numerical aperture of optical fiber.			
Lab Co	ourse Outcome: After completion of this course students willbeable to:			
CO 1	Apply the practical knowledge of the phenomenon of interference, diffraction and polarization.			
CO 2	Understand energy band gap and resistivity.			
CO 3	Develop the measurement techniques of magnetism.			
CO 4	Analyze the flow of liquids.			
Link:				
Unit 1	https://www.youtube.com/watch?v=lzBKIY4f1XA&list=PL10WTjZXSIIHKMnU4UCxpPsH-			
	yAf n106&index=11			
Unit 2	http://nptel.ac.in/, http://www.mit.edu/			
Unit 3	https://www.youtube.com/watch?v=bWTxf5dSUBE ,http://ocw.mit.edu/			
	http://nptel.ac.in/			
Unit 4	https://www.youtube.com/watch?v=6vyYRnLvnqI			
Unit 5	https://www.youtube.com/watch?v=0GD-18Jqnro,			
	https://www.youtube.com/watch?v=dQhhcgn8YZo			
L	, - · · · · · · · · · · · · · · · · · ·			

B. TECH FIRST YEAR					
Lab C	ode	ACSE0252	LTP	Cr	edit
Lab T	itle	Problem Solving using Advanced Python Lab	0 0 2	0	1
Course outcome: At the end of course, the student will be able to					
CO 1	Write prog	grams to create classes and instances in python			$K_1, K_3$
CO 2	write prog	grams to Implement concept of inheritance and polyr	norphism u	ısing	K <sub>2</sub> , K <sub>3</sub>

	python			
CO 3	Write programs using functional programming in python	K <sub>4</sub>		
CO 4	write programs to create GUI based Python application			
CO 5				
CO 3	problems	$K_4, K_6$		
I ist of	1			
	Experiment:			
S.No	Name of Experiment			
•				
	Class and Methods			
1	Python program to demonstrate instantiating a class.			
2	Python program to demonstrate use of class method and static method			
3	Python program to implement constructors.			
4	Python program to show that the variables with a value assigned in the class			
	declaration, are class variables and variables inside methods and constructors are			
	instance variables.			
5	Python program to create Bank-account class with deposit, withdraw function			
	Inheritance			
6	Python program to demonstrate single inheritance			
7	Python program to demonstrate multilevel inheritance			
8	Python program to demonstrate multiple inheritance			
9	Python program to demonstrate hierarchical inheritance			
10	Python program to demonstrate hybrid inheritance			
	Polymorphism			
11	Python program to demonstrate in-built polymorphic function			
12	Python program to demonstrate user defined polymorphic functions			
13	Python program to demonstrate method overriding			
	Functional Programming			
14	Python program to demonstrate working of map			
15	Python program to demonstrate working of filter			
16	Python program to demonstrate working of reduce			
17	Python program to demonstrate immutable data types			
18	Python program to demonstrate Monkey Patching in Python			
19	Python program to demonstrate decorators with parameters in python			
20	Python program to demonstrate conditional decorators			
21	Python program to demonstrate nested decorators			
22	Python program to demonstrate chain multiple decorators			
23	Python program to demonstrate use of generators			
24	Python program to demonstrate working of iterators			
25	Write a Python program to create a table and insert some records in that table.			
	Finally selects all rows from the table and display the records.			

	GUI Programming	
26	Python Program to understand working of various Tkinter widgets	
27	Create a Distance-time GUI calculator using Tkinter	
28	Write a NumPy program to calculate the difference between the maximum and the	
	minimum values of a given array along the second axis.	
29	Write a Python program to create a 2-D array with ones on the diagonal and zeros	
	elsewhere. Now convert the NumPy array to a SciPy sparse matrix in CSR format.	
30	Write a Python program to add, subtract, multiple and divide two Pandas Series.	
31	Write a program to Create Your Plot using python. Also add and delete axes.	
32	Write a program to plot data using seaborn and show the plot.	

		B.TECH FIRST YEAR				
Course	Course Code   AME0251					
Course	Title	Digital Manufacturing Practices	0 0 3	1.5		
Course	object	ive:				
1	To im	part knowledge to students about the latest technological	gical devel	lopments in		
		acturing technology.				
2	l	ake the students capable to identify and use primate acturing of job/product.	ary machin	e tools fo		
3		te the students understand constructional features,	principle a	and coding		
	l	mming of CNC machines.	-			
4		plain current and emerging 3D printing technologies in	industries.			
5.	To imp	part fundamental knowledge of Automation and Robot	ics.			
Pre-req	uisites	: Basic knowledge about materials and their propertie	s			
		Course Contents / Syllabus				
UNIT-I	F	Basics of Manufacturing processes	3 1	3 Hours		
Introduct	ion to	workshop layout, engineering materials, mechanical	properties	of metals,		
introducti	ion to m	nanufacturing processes, concept of Industry 4.0.				
UNIT-I	I N	Machining processes	5 1	5 Hours		
Introduct	ion to	conventional and CNC machines, machining par-	ameters ar	d primary		
operation	s, CNC	programming- G& M Codes				
UNIT-I	II A	Additive manufacturing (3D printing)	3 1	3 Hours		
		additive manufacturing, 3D printing technologies,	reverse e	ngineering,		
		ijection moulding.				
	JNIT-IV Automation and Robotics			3 Hours		
		asics of automation and robotics, classification based	on geomet	ry and path		
		motion using robot arm.				
Total h	ours :1	14				
Course	outco	me: After completion of this course students will b	e able to			
CO 1		Understand various manufacturing process which are pplied in the industry.	e K <sub>1</sub> , K <sub>2</sub>			
CO 2	c	Demonstrate the construction and working of conventional machine tools and compute controlledmachine tools.	-/ -			

СО	3	Understand the programming techniques of CNC	$K_1, K_2$		
		machines and Robotic arms.			
СО	4	Use the different 3D printing techniques.	K <sub>1</sub> , K <sub>2</sub>		
Text b	ooks				
A cours	se in V	Workshop technology by B.S. Raghuwanshi, Vol I & II, I	Dhanpat R	ai & sons,	
New D	elhi (3	30%)	•		
Industri	ial aut	omation and Robotics by A.K. Gupta., S K Arora, Laxmi pu	ublication	(30%)	
CNC F	Fundar	nentals and Programming by P.M Agarwal, V.J Patel, C	Tharotar I	Publication	
(25%)	unuan	inclination and Programming by P.IVI Prigatival, V.S. Pater, C		doneation	
Dofor	0000	Books			
		B. TECH FIRST YEAR			
		n.S. And Steven S. Schmid, "Manufacturing Engineering and the Edition 2002 (200) (200)	nd Techno	eredit	
Cours		on Education India Edition, 2002.(80% syllabus) le Digital Manufacturing Practices	003	1.5	
		duct Development, Kimura Fumilike (25% syllahus) Suggested list of Experiments	005	1.0	
		chines by At. leastal Desperiments age be penformed?	% syllab	us)	
(SiC N	D/CAI	M, by Groover and ZimmerNametics Experiment(25% s	evllahus)		
		•			
1		To perform NRTiff./Youtube Afreculty wide olimking, gro	_	d threading	
Unit 1		operations as per given drawing on lathe machine. s://youtu.be/b1U9W4iNDiQ , https://youtu.be/QZdY3ZRY9R	· ·		
2		To prepare at shape and utshape work piece by ming,	sawing, d	rilling in	
Unit2		Fitting shop s://youtu.be/JF4F8Zr2YO8, https://youtu.be/bDpfTzV6StA,			
3	https	To cast a component using a single piece pattern in foundry	shop,		
Unit3	http:	s//youtu.be/TZmYTfPfhNE https://youtu.be/yW4EbCWaJHE To study the G-M Codes for CNC machine and to perform	different	machining	
Unit4		s.operationskinglydingklacing turning urropying etchon CNC			
5	http	To cut a slot on CNC milling machine as per given drawing.			
6		To make a hole of given diameter on CNC drilling machine	; <b>.</b>		
7	To study construction and working of FDM 3D printing machine.				
8 To study construction and working of SLA 3D printing machin		chine.			
9 To study the development of drawings using 3D scanner.					
10	To make an air tight bottle cap by using injection moulding.				
L: Lectu	re, T: T	utorial, P: Practical, CT: Class Test, TA: Teacher Assessment, PS:	Practical Se	essional, TE:	
<del>\$</del> emeste	er Exan	n.Tpestpray the struction and exarking of six axis robot (KUK	.A Sım Pr	o 3.0.4).	

Practice on pneumatic control system using single acting cylinder.

12

